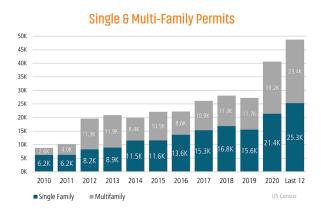


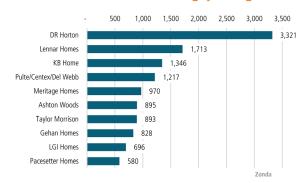




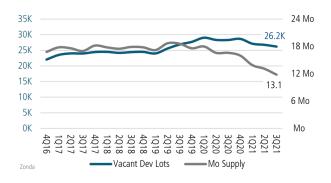
NEW HOUSING TRENDS¹



12 Month Homebuilder Ranking by Closings



Vacant Developed Lot Supply



ANNUALIZED NEW HOME CLOSINGS



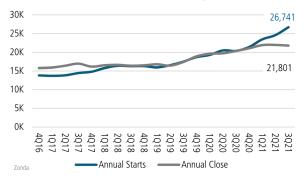
26,741



AVERAGE NEW HOME PRICE



Annual Starts vs Closings



MLS RESALE STATISTICS - SINGLE FAMILY HOMES²







ECONOMIC TRENDS³

UNEMPLOYMENT RATE (unadjusted)

AUSTIN

Sep 2020 Sep 2021

6.2% 3.5%

▼ -2.7%

TEXAS

Sep 2020 Sep 2021

8.0% 4.9%

▼-3.1%



TOTAL NONFARM EMPLOYMENT (in thousands)

AUSTIN

Sep 2020 Sep 2021

1,092 1,159

 TEXAS

 Sep 2020
 Sep 2021

12,243 12,836



EMPLOYMENT CHANGE

AUSTIN

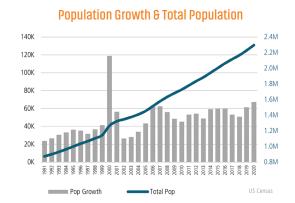
Annualized Employment Change*

3.3%

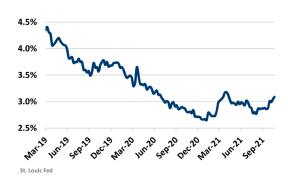
TFXAS

Annualized Employment Change*

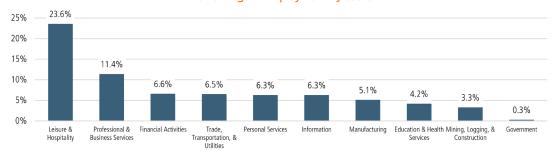
0.6%



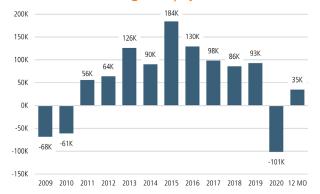
30 Year Fixed Mortgage Rate



YOY Change in Employment By Sector

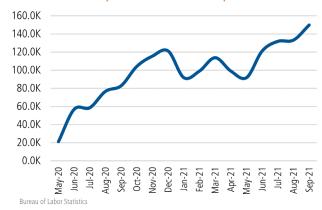


Change in Employment



Bureau of Labor Statistics, average YOY monthly employment change.

Austin Jobs Recovered Since April 2020



THE NATION'S LEADING LAND BROKERAGE & ADVISORY FIRM

SALES · CAPITAL · M&A · CONSERVATION · ADVISORY









26 Offices Across the Nation

70+ Specialized Advisors

40+ Staff Professionals

\$32+ Billion in Sales Since 1987

SCOTTSDALE, AZ

CASA GRANDE, AZ

PRESCOTT, AZ

TUCSON, AZ

IRVINE, CA

BAY AREA, CA

COACHELLA VALLEY, CA

PASADENA, CA

ROSEVILLE, CA

SAN DIEGO, CA

SANTA BARBARA, CA

VALENCIA, CA

JACKSONVILLE, FL

ORLANDO, FL

TAMPA, FL

ATLANTA, GA

BOISE, ID

 ${\sf CHARLOTTE}, {\sf NC}$

ALBUQUERQUE, NM

LAS VEGAS, NV

RENO, NV

AUSTIN, TX

DALLAS-FORT WORTH, TX

HOUSTON, TX

SALT LAKE CITY, UT

BELLEVUE, WA

FUTURE OFFICES

DENVER, CO

PORTLAND, OR

CHARLESTON, SC

DC - NORTHERN VIRGINIA

Austin Market Team

Josh Cameron | jcameron@landadvisors.com Hal Guggolz | hquqqolz@landadvisors.com

3101 Bee Caves Road, Centre II Building, Suite 306, Austin, Texas 78746

Phone: 512.327.3010 | Fax: 512.329.0370

LandAdvisors.com

