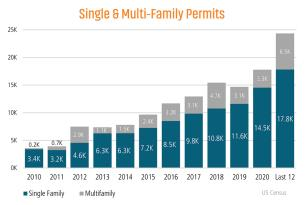


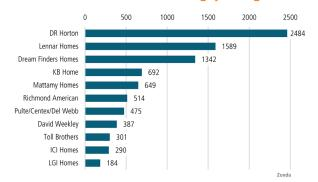




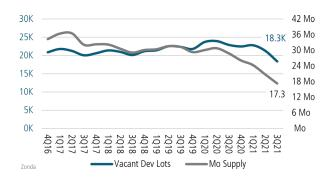
NEW HOUSING TRENDS¹



12 Month Homebuilder Ranking by Closings

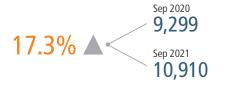


Vacant Developed Lot Supply



Sep 2020 9,546 Sep 2021 12,753

ANNUALIZED NEW HOME CLOSINGS

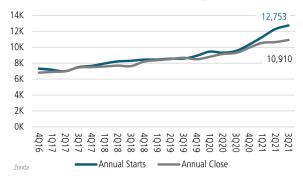




AVERAGE NEW HOME PRICE



Annual Starts vs Closings



MLS RESALE STATISTICS - JACKSONVILLE MSA SINGLE FAMILY HOMES²







ECONOMIC TRENDS³

UNEMPLOYMENT RATE (unadjusted)

Sep 2020 Sep 2021 6.8% 4.0%

▼ -2.8%

FLORIDA Sep 2020 Sep 2021 7.3% 4.3% ▼ -3.0%



TOTAL NONFARM EMPLOYMENT (in thousands)

Sep 2020 Sep 2021 698.9 736.1

▲ 5.3%

Sep 2020 8,490

Sep 2021 8,836

▲ 4.1%

EMPLOYMENT CHANGE

1ACKSONVILLE

Annualized Employment Change*

1.6%

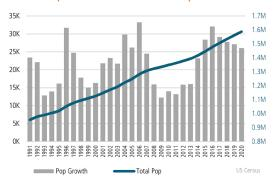
FLORIDA

Annualized Employment Change*

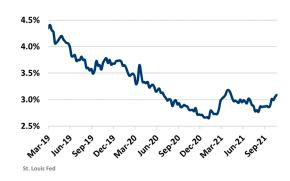
-0.3%



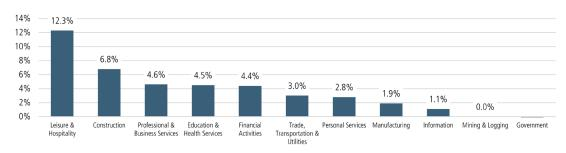
Population Growth & Total Population



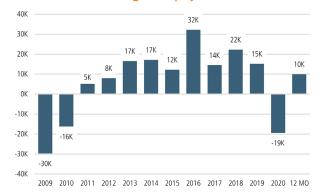
30 Year Fixed Mortgage Rate



YOY Change in Employment By Sector



Change in Employment



Bureau of Labor Statistics, average YOY monthly employment change.

Jacksonville Jobs Recovered Since April 2020



THE NATION'S LEADING LAND BROKERAGE & ADVISORY FIRM

SALES · CAPITAL · M&A · CONSERVATION · ADVISORY









26 Offices Across the Nation

70+ Specialized Advisors

40+ Staff Professionals

\$32+ Billion in Sales Since 1987

SCOTTSDALE, AZ
CASA GRANDE, AZ
PRESCOTT, AZ
TUCSON, AZ
IRVINE, CA
BAY AREA, CA
COACHELLA VALLEY, CA
PASADENA, CA
ROSEVILLE, CA
SAN DIEGO, CA
SANTA BARBARA, CA

VALENCIA, CA

JACKSONVILLE, FL

ORLANDO, FL
TAMPA, FL
ATLANTA, GA
BOISE, ID
CHARLOTTE, NC
ALBUQUERQUE, NM
LAS VEGAS, NV
RENO, NV
AUSTIN, TX
DALLAS-FORT WORTH, TX
HOUSTON, TX
SALT LAKE CITY, UT
BELLEVUE, WA

FUTURE OFFICES

DENVER, CO

PORTLAND, OR

CHARLESTON, SC

DC - NORTHERN VIRGINIA

Jacksonville Market Advisor

Logan Holz | Iholz@landadvisors.com

111 Solano Road Suite B, Ponte Vedra Beach, FL 32082

Office: 904.344.5700 | Mobile: 904.509.4608

LandAdvisors.com

