



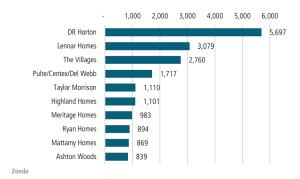


NEW HOUSING TRENDS¹

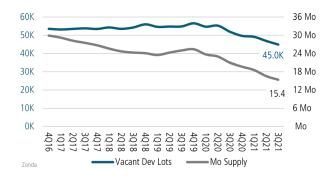
Single & Multi-Family Permits



12 Month Homebuilder Ranking by Closings



Vacant Developed Lot Supply



ANNUALIZED NEW HOME STARTS



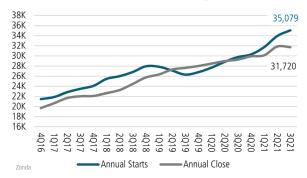
ANNUALIZED NEW HOME CLOSINGS



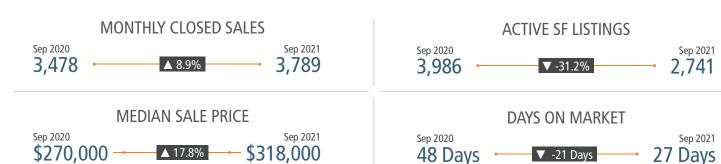
AVERAGE NEW HOME PRICE - CENTRAL FLORIDA



Annual Starts vs Closings



MLS RESALE STATISTICS - ORLANDO²







ECONOMIC TRENDS³

UNEMPLOYMENT RATE (unadjusted)

ORIANDO Sep 2020 Sep 2021 8.7% 4.5%

FLORIDA Sep 2020 Sep 2021 7.3% 4.3% ▼ -3.0%



TOTAL NONFARM EMPLOYMENT (in thousands)

▼ -4.2%

ORLANDO Sep 2020 Sep 2021 1,201 1.249 **▲** 4.0%

Sep 2020 Sep 2021 8,490 8,836

▲ 4.1%

EMPLOYMENT CHANGE

ORLANDO

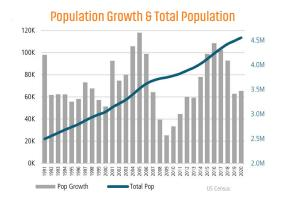
Annualized Employment Change*

-3.9%

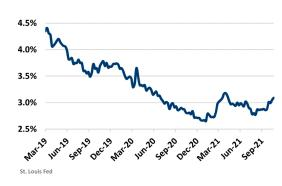
FI ORIDA

Annualized Employment Change*

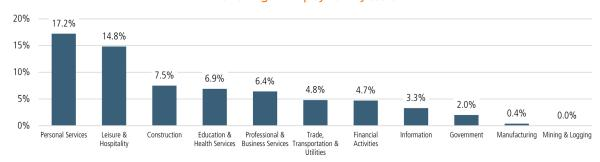
-0.3%



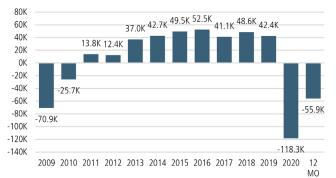
30 Year Fixed Mortgage Rate



YOY Change in Employment By Sector



Change in Employment



AZ Office of Economic Opp average YOY monthly employment change.

Orlando Jobs Recovered Since April 2020.



THE NATION'S LEADING LAND BROKERAGE & ADVISORY FIRM

SALES · CAPITAL · M&A · CONSERVATION · ADVISORY









26 Offices Across the Nation

70+ Specialized Advisors

40+ Staff Professionals

\$32+ Billion in Sales Since 1987

SCOTTSDALE, AZ

CASA GRANDE, AZ

PRESCOTT, AZ

TUCSON, AZ

IRVINE, CA

BAY AREA, CA

COACHELLA VALLEY, CA

PASADENA, CA

ROSEVILLE, CA

SAN DIEGO, CA

SANTA BARBARA, CA

VALENCIA, CA

JACKSONVILLE, FL

ORLANDO, FL

TAMPA, FL

ATLANTA, GA

BOISE, ID

CHARLOTTE, NC

ALBUQUERQUE, NM

LAS VEGAS, NV

RENO, NV

AUSTIN, TX

DALLAS-FORT WORTH, TX

HOUSTON, TX

SALT LAKE CITY, UT

BELLEVUE, WA

FUTURE OFFICES

DENVER, CO

PORTLAND, OR

CHARLESTON, SC

DC - NORTHERN VIRGINIA

Orlando Market Team

Steve Flanagan | sflanagan@landadvisors.com Mike Ripley | mripley@landadvisors.com

Toby Hoff | thoff@landadvisors.com

399 Carolina Ave, Suite 200, Winter Park, Florida 32789

Phone: 407.425.5988 | Fax: 407.425.5989

LandAdvisors.com

