RENO MARKET REPORT

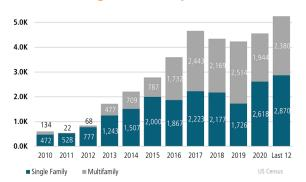




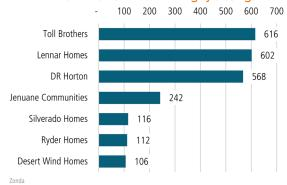


NEW HOUSING TRENDS¹

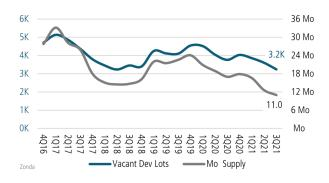
Single & Multi-Family Permits



12 Month Homebuilder Ranking by Closings



Vacant Developed Lot Supply



ANNUALIZED NEW HOME STARTS



ANNUALIZED NEW HOME CLOSINGS

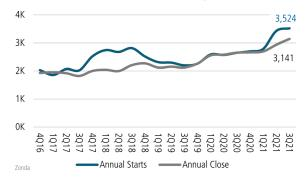




AVG NEW HOME BASE PRICE



Annual Starts vs Closings



MLS RESALE STATISTICS²

ANNUAL CLOSED SALES Sep 2020 6,378 A 3.2% Sep 2021 6,580

MEDIAN SALE PRICE



ANNUAL NEW LISTINGS



DAYS ON MARKET







ECONOMIC TRENDS³

UNEMPLOYMENT RATE (unadjusted)

RENO	
Sep 2020	Sep 2021
6.8%	3.5%
▼ -3.3%	

Sep 2020 Sep 2021 13.0% 6.4% ▼ -6.6%



TOTAL NONFARM EMPLOYMENT (in thousands)

RENO	
ер 2020	Sep 2021

235.7 248.5 ▲ 5.4%

Sep 2020 Sep 2021 1,306 1,356 ▲ 3.8%



EMPLOYMENT CHANGE

RFNO

Annualized Employment Change*

1.8%

NFVADA

Annualized Employment Change*

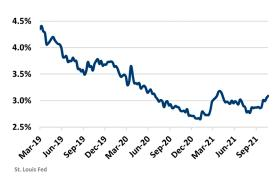
-0.7%



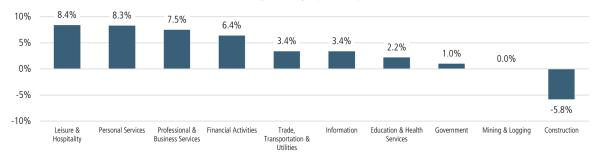
Population Growth & Total Population



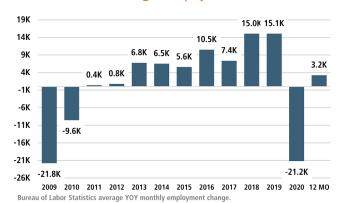
30 Year Fixed Mortgage Rate



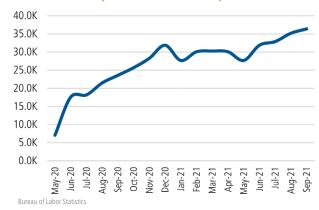
YOY Change in Employment By Sector



Change in Employment



Reno Jobs Recovered Since April 2020



THE NATION'S LEADING LAND BROKERAGE & ADVISORY FIRM

SALES · CAPITAL · M&A · CONSERVATION · ADVISORY









26 Offices Across the Nation

70+ Specialized Advisors

40+ Staff Professionals

\$32+ Billion in Sales Since 1987

SCOTTSDALE, AZ

CASA GRANDE, AZ

PRESCOTT, AZ

TUCSON, AZ

IRVINE, CA

BAY AREA, CA

COACHELLA VALLEY, CA

PASADENA, CA

ROSEVILLE, CA

SAN DIEGO, CA

SANTA BARBARA, CA

VALENCIA, CA

JACKSONVILLE, FL

ORLANDO, FL

TAMPA, FL

ATLANTA, GA

BOISE, ID

CHARLOTTE, NC

ALBUQUERQUE, NM

LAS VEGAS, NV

RENO, NV

AUSTIN, TX

DALLAS-FORT WORTH, TX

HOUSTON, TX

SALT LAKE CITY, UT

BELLEVUE, WA

FUTURE OFFICES

DENVER, CO

PORTLAND, OR

CHARLESTON, SC

DC - NORTHERN VIRGINIA

Reno-Sparks Market Advisor

Rick Hildreth | rhildreth@landadvisors.com

200 South Virginia Street, 8th Floor, Reno, Nevada 89501

Phone: 775.398.3049

