UTAH MARKET REPORT

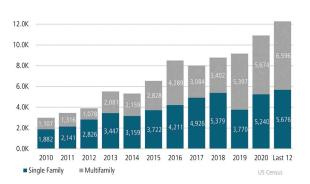




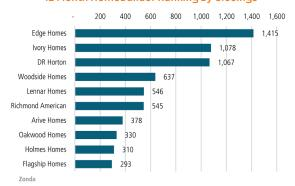


NEW HOUSING TRENDS¹

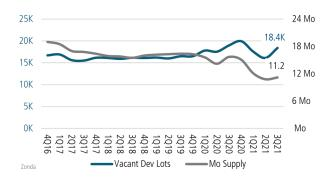
Single & Multi-Family Permits



12 Month Homebuilder Ranking by Closings



Vacant Developed Lot Supply



ANNUALIZED SF NEW HOME STARTS



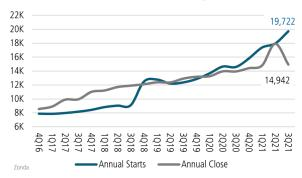
SF NEW HOME CLOSINGS



MEDIAN SINGLE FAMILY NEW HOME PRICE



Annual Starts vs Closings



MLS RESALE STATISTICS - SALT LAKE COUNTY²







ECONOMIC TRENDS³

UNEMPLOYMENT RATE (unadjusted)

SALT LAKE CITY	
Sep 2020	Sep 2021
4.5%	1.7%

UTAH Sep 2021 Sep 2020 4.0% 1.6% ▼ -2.4%



TOTAL NONFARM EMPLOYMENT (in thousands)

▼ -2.8%

SALT LA	KE CITY
Sep 2020	Sep 2021
742.5	778.1





EMPLOYMENT CHANGE

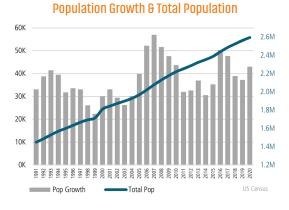
SALT LAKE CITY

Annualized Employment Change*

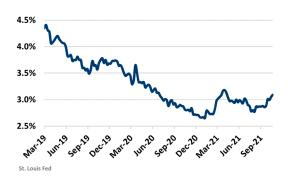
3.0%

Annualized Employment Change*

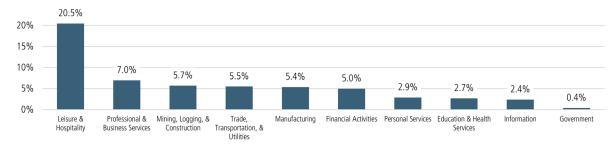
2.8%



30 Year Fixed Mortgage Rate



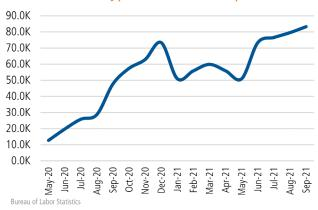
YOY Change in Employment By Sector



Change in Employment



Salt Lake City Jobs Recovered Since April 2020



THE NATION'S LEADING LAND BROKERAGE & ADVISORY FIRM

SALES · CAPITAL · M&A · CONSERVATION · ADVISORY









26 Offices Across the Nation

70+ Specialized Advisors

40+ Staff Professionals

\$32+ Billion in Sales Since 1987

SCOTTSDALE, AZ

CASA GRANDE, AZ

PRESCOTT, AZ

TUCSON, AZ

IRVINE, CA

BAY AREA, CA

COACHELLA VALLEY, CA

PASADENA, CA

ROSEVILLE, CA

SAN DIEGO, CA

SANTA BARBARA, CA

VALENCIA, CA

JACKSONVILLE, FL

ORLANDO, FL

TAMPA, FL

ATLANTA, GA

BOISE, ID

CHARLOTTE, NC

ALBUQUERQUE, NM

LAS VEGAS, NV

RENO, NV

AUSTIN, TX

DALLAS-FORT WORTH, TX

HOUSTON, TX

SALT LAKE CITY, UT

BELLEVUE, WA

FUTURE OFFICES

DENVER, CO

PORTLAND, OR

CHARLESTON, SC

DC - NORTHERN VIRGINIA

Salt Lake City Market Advisor

Zachary Hartman | zhartman@landadvisors.com

2265 E Murray Holladay Rd, Suite 206, Holladay, Utah 84117

Office: 801.704.1626 | Cell: 801.573.9181

LandAdvisors.com

