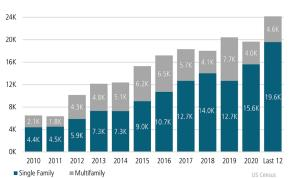




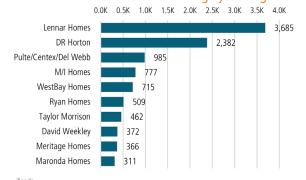


NEW HOUSING TRENDS¹

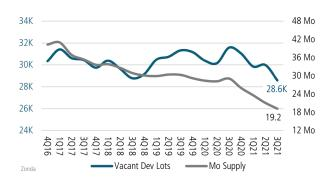
Single & Multi-Family Permits



12 Month Homebuilder Ranking by Closings



Vacant Developed Lot Supply



SEP 2020 8,012 Sep 2021 A 42.0%

SF NEW HOME CLOSINGS



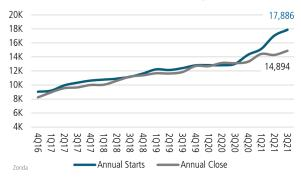
11,375



AVERAGE NEW HOME PRICE



Annual Starts vs Closings



MLS RESALE STATISTICS - TAMPA MSA SINGLE FAMILY HOMES²



MEDIAN SALE PRICE

Sep 2021

\$348,000



\$282,000

Sep 2020





ECONOMIC TRENDS³

UNEMPLOYMENT RATE (unadjusted)

TAMPA BAY Sep 2020 Sep 2021 6.0% 3.9% ▼ -2.1%

FLORIDA Sep 2020 Sep 2021 7.3% 4.3% ▼ -3.0%



TOTAL NONFARM EMPLOYMENT (in thousands)

TAMPA BAY	
Sep 2020	Sep 2021
1,328	1,412
▲ 6.3%	





EMPLOYMENT CHANGE

TAMPA BAY

Annualized Employment Change*

1.8%

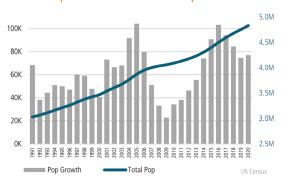
FLORIDA

Annualized Employment Change*

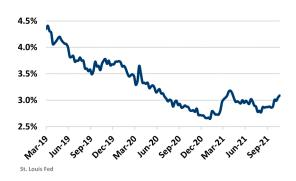
-0.3%



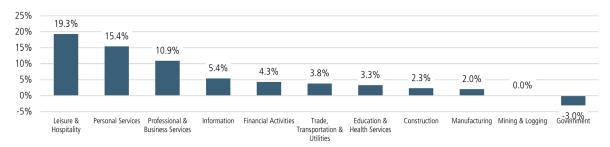
Population Growth & Total Population



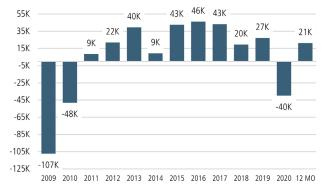
30 Year Fixed Mortgage Rate



YOY Change in Employment By Sector



Change in Employment



Bureau of Labor Statistics average YOY monthly employment change.

Tampa Bay Jobs Recovered Since April 2020



THE NATION'S LEADING LAND BROKERAGE & ADVISORY FIRM

SALES · CAPITAL · M&A · CONSERVATION · ADVISORY









26 Offices Across the Nation

70+ Specialized Advisors

40+ Staff Professionals

\$32+ Billion in Sales Since 1987

SCOTTSDALE, AZ

CASA GRANDE, AZ

PRESCOTT, AZ

TUCSON, AZ

IRVINE, CA

BAY AREA, CA

COACHELLA VALLEY, CA

PASADENA, CA

ROSEVILLE, CA

SAN DIEGO, CA

SANTA BARBARA, CA

VALENCIA, CA

JACKSONVILLE, FL

ORLANDO, FL

TAMPA, FL

ATLANTA, GA

BOISE, ID

CHARLOTTE, NC

ALBUQUERQUE, NM

LAS VEGAS, NV

RENO, NV

AUSTIN, TX

DALLAS-FORT WORTH, TX

HOUSTON, TX

SALT LAKE CITY, UT

BELLEVUE, WA

FUTURE OFFICES

DENVER, CO

PORTLAND, OR

CHARLESTON, SC

DC - NORTHERN VIRGINIA

Tampa Bay Market Advisor

Nancy Surak, ALC, CCIM | nsurak@landadvisors.com 1646 W. Snow Avenue, Suite 33, Tampa, Florida 33606

Office: 813.448.1999 | Mobile: 813.299.2587

LandAdvisors.com

