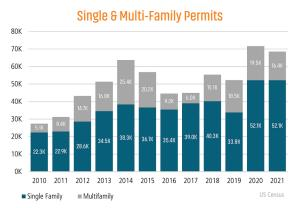
HOUSTON MARKET REPORT MARKET INSIGHTS · 4Q21 13.3% 11.5% \$428,488 4.8% **New Home Closings Up Houston Unemployment Rate** Land Advisors ORGANIZATION LANDADVISORS.COM

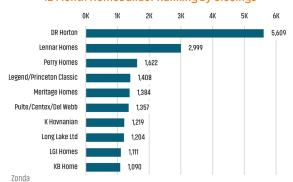




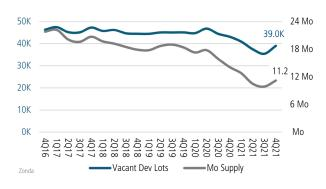
NEW HOUSING TRENDS¹



12 Month Homebuilder Ranking by Closings

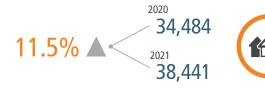


Vacant Developed Lot Supply



36,739 2021 41,629 ANNUALIZED NEW HOME STARTS 36,739 13.3%

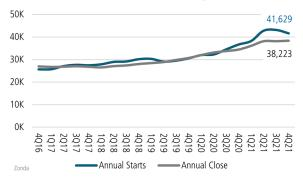
ANNUALIZED NEW HOME CLOSINGS




AVERAGE NEW HOME PRICE



Annual Starts vs Closings



MLS RESALE STATISTICS - SINGLE FAMILY HOMES²







ECONOMIC TRENDS³



HOUSTON 2020 2021 7.6% 4.8%

TFXAS 2020 2021 6.7% 4.3% ▼ -2.4%



TOTAL NONFARM EMPLOYMENT (in thousands)

▼ -2.8%

HOUSTON 2020 2,995 3,147

▲ 5.1%

2020 2021 13,165 12,453 ▲ 5.7%



EMPLOYMENT CHANGE

HOUSTON

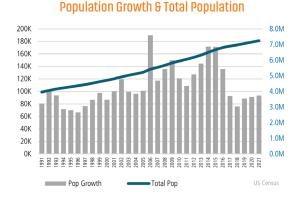
Annualized Employment Change*

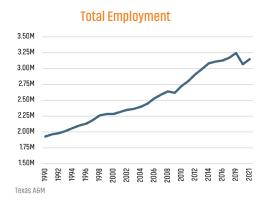
0.8%

TFXAS

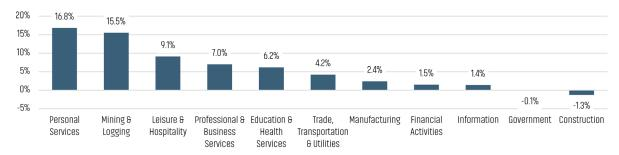
Annualized Employment Change*

2.9%

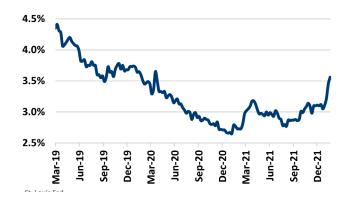




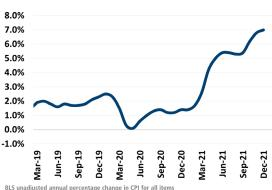
YOY Change in Employment By Sector



30 Year Fixed Mortgage Rate




US Inflation Rate



THE NATION'S LEADING LAND BROKERAGE & ADVISORY FIRM

SALES · CAPITAL · M&A · CONSERVATION · ADVISORY







70+ Specialized Advisors



40+ Staff Professionals



\$32+ Billion in Sales Since 1987

SCOTTSDALE, AZ
CASA GRANDE, AZ
PRESCOTT, AZ
TUCSON, AZ
IRVINE, CA
BAY AREA, CA
COACHELLA VALLEY, CA
PASADENA, CA
ROSEVILLE, CA
SAN DIEGO, CA
SANTA BARBARA, CA
VALENCIA, CA
JACKSONVILLE, FL

ORLANDO, FL
TAMPA, FL
ATLANTA, GA
BOISE, ID
CHARLOTTE, NC
ALBUQUERQUE, NM
LAS VEGAS, NV
RENO, NV
NASHVILLE, TN
AUSTIN, TX
DALLAS-FORT WORTH, TX
HOUSTON, TX
SALT LAKE CITY, UT
BELLEVUE, WA

FUTURE OFFICES

DENVER, CO

PORTLAND, OR

CHARLESTON, SC

DC - NORTHERN VIRGINIA

Houston Market Team

Kirk Laguarta | klaguarta@landadvisors.com

Duane Heckmann | dheckmann@landadvisors.com

820 Gessner Road, Suite 950, Houston, Texas 77024

Phone: 713.647.7800 | Fax: 713.647.7830

Land Advisors com

