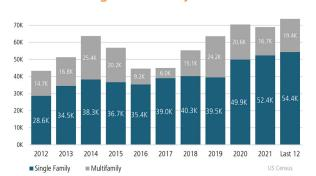
HOUSTON MARKET REPORT MARKET INSIGHTS · 1Q22 **12.7%** \$469,540 New Home Closings Up **Houston Unemployment Rate** Land Advisors ORGANIZATION LANDADVISORS.COM





NEW HOUSING TRENDS¹

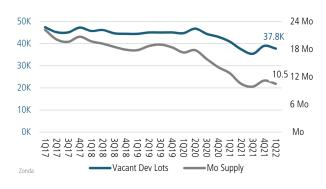
Single & Multi-Family Permits



12 Month Homebuilder Ranking by Closings



Vacant Developed Lot Supply



ANNUALIZED NEW HOME STARTS



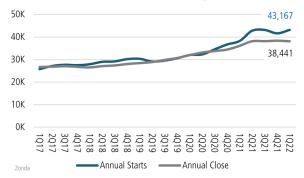
ANNUALIZED NEW HOME CLOSINGS



AVERAGE NEW HOME PRICE



Annual Starts vs Closings



MLS RESALE STATISTICS - SINGLE FAMILY HOMES²

ANNUALIZED CLOSED SALES

MEDIAN SALE PRICE

MONTHS OF INVENTORY

ANNUALIZED SALES VOLUME





ECONOMIC TRENDS³

UNEMPLOYMENT RATE (unadjusted)

HOUSTON	
Mar 2021	Mar 2022
7.2%	4.4%
▼ -2.8%	

TFXAS Mar 2021 Mar 2022 6.5% 3.9%

▼ -2.6%



TOTAL NONFARM EMPLOYMENT (in thousands)

HOUSTON	
Mar 2021	Mar 2022
2,999	3,164



▲ 5.6%



▲ 5.5%

EMPLOYMENT CHANGE

HOUSTON

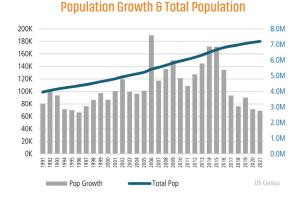
Annualized Employment Change*

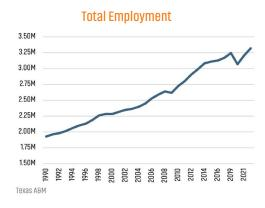
4.0%

TFXAS

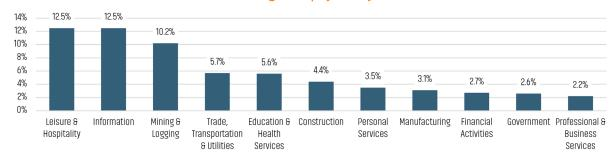
Annualized Employment Change*

5.4%



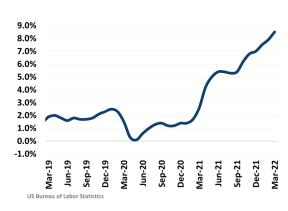


YOY Change in Employment By Sector





US Inflation Rate



THE NATION'S LEADING LAND BROKERAGE & ADVISORY FIRM

SALES · CAPITAL · CONSERVATION · ADVISORY









28 Offices Across the Nation

75+ Specialized Advisors

55+ Staff Professionals

\$32+ Billion in Sales Since 1987

SCOTTSDALE, AZ
CASA GRANDE, AZ
PRESCOTT, AZ
TUCSON, AZ
IRVINE, CA
BAY AREA, CA
COACHELLA VALLEY, CA
PASADENA, CA
ROSEVILLE, CA
SAN DIEGO, CA
SANTA BARBARA, CA
VALENCIA, CA
LODI, CA

JACKSONVILLE, FL

ORLANDO, FL
TAMPA, FL
ATLANTA, GA
BOISE, ID
CHARLOTTE, NC
ALBUQUERQUE, NM
LAS VEGAS, NV
RENO, NV
NASHVILLE, TN
AUSTIN, TX
HOUSTON, TX
SALT LAKE CITY, UT
BELLEVUE, WA

FUTURE OFFICES
CHARLESTON, SC
DENVER, CO
KANSAS CITY, MO
RALEIGH-DURHAM, NC

Houston Market Team

Kirk Laguarta | klaguarta@landadvisors.com **Duane Heckmann** | dheckmann@landadvisors.com 820 Gessner Road, Suite 950, Houston, Texas 77024

Phone: 713.647.7800 | Fax: 713.647.7830

LandAdvisors.com

