RENO MARKET REPORT

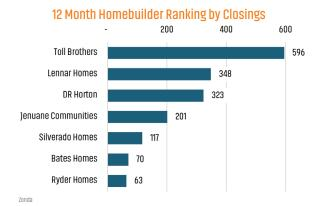


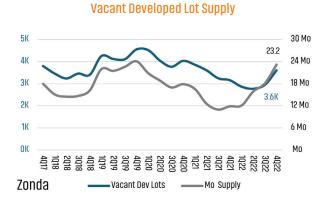




NEW HOUSING TRENDS¹

Single & Multi-Family Permits 7K 6K 4K 3K 2.4K 2.2K 3.1K 1.9K 2.6K 3.7K 3.7K 4K 2.2K 2.2K 2.2K 2.6K 2.7K 2.2K 2.ZK 2.Z

















ECONOMIC TRENDS³

UNEMPLOYMENT RATE (unadjusted)

RENO		
Dec 2021	Dec 2022	
2.4%	3.4%	
▲ 1.0%		

Dec 2021 Dec 2022 4.3% 4.9% ▲ 0.6%

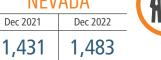


JIAL NUNFARM EMPLUYMENT	

KENU		
Dec 2021	Dec 2022	
253.6	263.0	
A 3.7%		



▲ 3.6%





EMPLOYMENT CHANGE

Annualized Employment Change

NFVADA Annualized Employment Change*

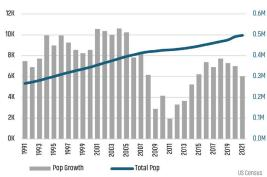
4.4% 8.9%

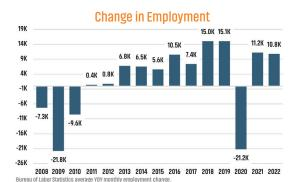


30 Year Fixed Mortgage Rate



Population Growth & Total Population



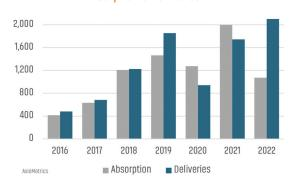


US Inflation Rate

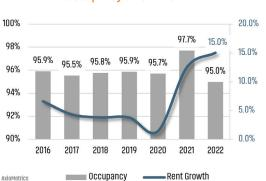


MULTIFAMILY STATISTICS

Absorption & Deliveries



Occupancy & Rent Growth



THE NATION'S LEADING LAND BROKERAGE & ADVISORY FIRM









29 Offices Across the Nation

75+ Specialized Advisors

55+ Staff Professionals

\$32+ Billion in Sales Since 1987

SCOTTSDALE, AZ

CASA GRANDE, AZ

PRESCOTT, AZ

TUCSON, AZ

IRVINE, CA

BAY AREA, CA

COACHELLA VALLEY, CA

PASADENA, CA

ROSEVILLE, CA

SAN DIEGO, CA

SANTA BARBARA, CA

VALENCIA, CA

LODI, CA

JACKSONVILLE, FL

ORLANDO, FL

TAMPA, FL

ATLANTA, GA

BOISE, ID

KANSAS CITY, KS/MO

CHARLOTTE, NC

ALBUQUERQUE, NM

LAS VEGAS, NV

RENO, NV

NASHVILLE, TN

AUSTIN, TX

DALLAS-FORT WORTH, TX

HOUSTON, TX

SALT LAKE CITY, UT

BELLEVUE, WA

FUTURE OFFICES

CHARLESTON, SC

DENVER, CO

RALEIGH-DURHAM, NC

Las Vegas & Reno Market Advisor

Rick Hildreth | rhildreth@landadvisors.com

410 South Rampart, Suite 390, Las Vegas, Nevada 89145

Phone: 702.262.9199 | Fax: 702.974.1580

LandAdvisors.com

