CHARLOTTE MARKET REPORT







NEW HOUSING TRENDS¹

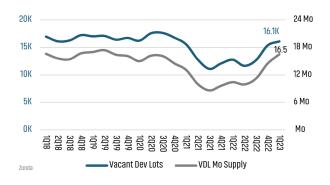
Single & Multi-Family Permits



12 Month Homebuilder Ranking by Closings



Vacant Developed Lot Supply



ANNUALIZED NEW HOME STARTS



ANNUALIZED NEW HOME CLOSINGS



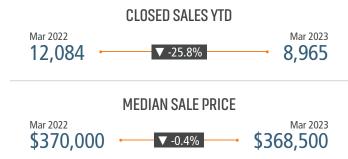
AVERAGE NEW HOME PRICE

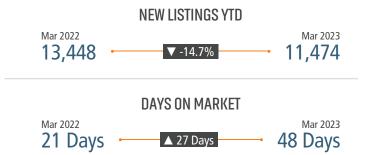


Annual Starts vs Closings



MLS RESALE STATISTICS - SINGLE FAMILY HOMES²









ECONOMIC TRENDS³

UNEMPLOYMENT RATE (unadjusted)

CHARLOTTE	
Mar 2022	Mar 2023
2.20/	2 40/

3.4%

NORTH CAROLINA

Mar 2022 Mar 2023 3.5% 3.5%

0.0%



TOTAL NONFARM EMPLOYMENT (in thousands)

CHARLOTTE

Mar 2022 Mar 2023 1,276 1,340

↑0 1,540 **1**,540 NORTH CAROLINA

Mar 2022 Mar 2023 4,710 4,886

▲ 3.7%

EMPLOYMENT CHANGE

CHARLOTTE

Annualized Employment Change*

6.3%

NORTH CAROLINA

Annualized Employment Change*

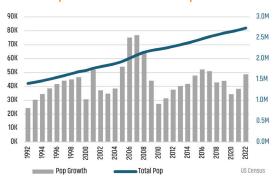
5.3%



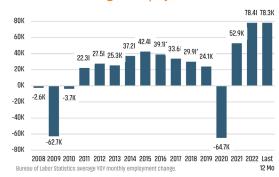
30 Year Fixed Mortgage Rate



Population Growth & Total Population



Change in Employment

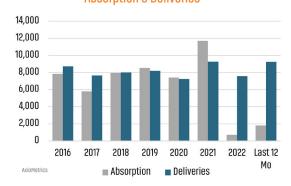


US Inflation Rate



MULTIFAMILY STATISTICS

Absorption & Deliveries



Occupancy & Rent Growth



THE NATION'S LEADING LAND BROKERAGE & ADVISORY FIRM









30 Offices Across the Nation

75+ Specialized Advisors

55+ Staff Professionals

\$32+ Billion in Sales Since 1987

SCOTTSDALE, AZ

CASA GRANDE, AZ

PRESCOTT, AZ

TUCSON, AZ

IRVINE, CA

BAY AREA, CA

COACHELLA VALLEY, CA

PASADENA, CA

ROSEVILLE, CA

SAN DIEGO, CA

SANTA BARBARA, CA

VALENCIA, CA

LODI, CA

JACKSONVILLE, FL

ORLANDO, FL

TAMPA, FL

ATLANTA, GA

BOISE, ID

KANSAS CITY, KS/MO

CHARLOTTE, NC

ALBUQUERQUE, NM

LAS VEGAS, NV

RENO, NV

GREENVILLE, SC

NASHVILLE, TN

AUSTIN, TX

DALLAS-FORT WORTH, TX

HOUSTON, TX

SALT LAKE CITY, UT

BELLEVUE, WA

FUTURE OFFICES

CHARLESTON, SC

DENVER, CO

RALEIGH-DURHAM, NC

Charlotte Market Team

Forde Britt | fbritt@landadvisors.com

Hayes Faulkenberry | hfaulkenberry@landadvisors.com

Mariel Ellerbe | mellerbe@landadvisors.com

1000 West Morehead Street, Suite 130, Charlotte, North Carolina 28208

Phone: 704.594.7310

