# GREENVILLE-SPARTANBURG MARKET REPORT





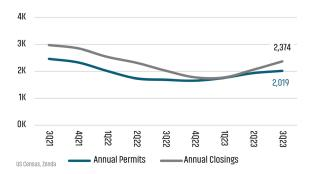


# **GREENVILLE NEW HOUSING TRENDS<sup>1</sup>**

#### Greenville-Spartanburg Single & Multi-Family Permits



# **Greenville County Permits vs Closings**



**Greenville Multifamily Absorption & Deliveries** 3,500 3,000 2,500 2,000 1,500 1,000 500 0 -500 -1,000 2016 2017 2018 2019 2020 2021 2022 Last 12 Мо  $\blacksquare$  Absorption AxioMetrics Deliveries

#### GREENVILLE COUNTY ANNUAL SF PERMITS



#### GREENVILLE COUNTY ANNUAL NEW SF CLOSINGS





#### GREENVILLE COUNTY MEDIAN NEW SF PRICE



# Greenville Multifamily Occupancy & Rent Growth



# **GREENVILLE MLS RESALE STATISTICS<sup>2</sup>**

# ANNUALIZED CLOSED SALES

Sep 2022 **24,091** 

▼ -26.7%

Sep 2023 **17,659** 

# SF DAYS ON MARKET

Sep 2022 **27 Days** 

▲ 13 Days

Sep 2023 40 Days

SF MEDIAN SALE PRICE

Sep 2022

\$315,000

▲ 1.6%

Sep 2023

\$319,900

MONTHS OF INVENTORY

Sep 2022 2.4 Mo

▲ 0.6 Mo

Sep 2023 **3.0 Mo** 





# **ECONOMIC TRENDS**<sup>3</sup>

#### UNEMPLOYMENT RATE (unadjusted)

GREENVILLE-SPARTANBURG						
Sep 2022	Sep 2023					
2.7%	2.4%					

▼ -0.3%

#### SOUTH CAROLINA Sep 2022 Sep 2023 3.3% 2.9% ▼ -0.4%



TOTAL NONFARM EMPLOYMENT (in thousands)

G	R	E	E	N۱	V١	LI	E	-S	P	Αŀ	21	A	N	В	U	R	G

Sep 2022	Sep 2023						
585.3	605.9						
▲ 3.5%							

# **SOUTH CAROLINA**

Sep 2022	Sep 2023
2,293	2,389









#### **GREENVILLE-SPARTANBURG**

Annualized Employment Change'

-16.3%

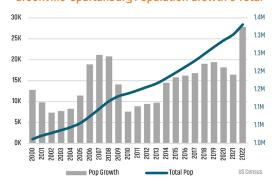
#### SOUTH CAROLINA

Annualized Employment Change\*

-8.7%



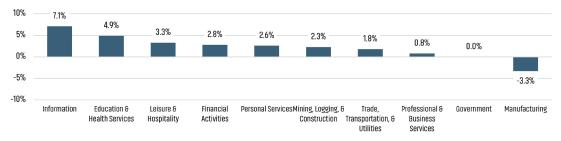
### Greenville-Spartanburg Population Growth & Total



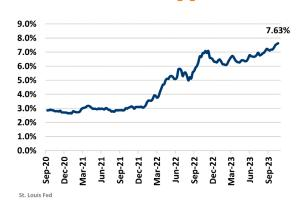
# Greenville-Spartanburg Change in Employment



# Greenville Change in Employment by Sector



#### 30 Year Fixed Mortgage Rate



#### **US Inflation Rate**



# THE NATION'S LEADING LAND BROKERAGE & ADVISORY FIRM







85+ Specialized Advisors



45+ Staff Professionals



\$15+ Billion in Sales Since 2017

SCOTTSDALE, AZ
CASA GRANDE, AZ
PRESCOTT, AZ
TUCSON, AZ
IRVINE, CA
BAY AREA, CA
PASADENA, CA
ROSEVILLE, CA
SAN DIEGO, CA
SANTA BARBARA, CA
VALENCIA, CA
LODI, CA
JACKSONVILLE, FL
ORLANDO, FL
TAMPA, FL

ATLANTA, GA
BOISE, ID
KANSAS CITY, KS/MO
CHARLOTTE, NC
LAS VEGAS, NV
RENO, NV
GREENVILLE, SC
NASHVILLE, TN
AUSTIN, TX
DALLAS-FORT WORTH, TX
HOUSTON, TX
SALT LAKE CITY, UT
BELLEVUE, WA

FUTURE OFFICES

ALBUQUERQUE, NM

CHARLESTON, SC

DENVER, CO

COLORADO SPRINGS, CO

RALEIGH-DURHAM, NC

SAN ANTONIO, TX

Greenville Market Advisor

Clay Driggers | cdriggers@landadvisors.com

355 South Main Street, 1st & 2nd Floors, Greenville, SC 29601

Office: 864.215.2727 Cell: 864.304.0472

LandAdvisors.com

