## DALLAS/FORT WORTH MARKET REPORT









Land Advisors

LANDADVISORS.COM

INSIGHTS · 4023

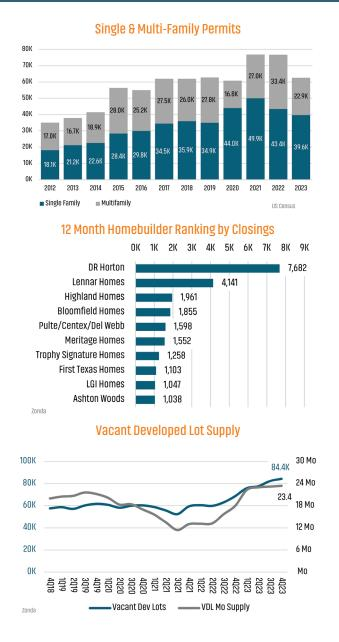


DALLAS/FT WORTH MARKET REPORT 4023

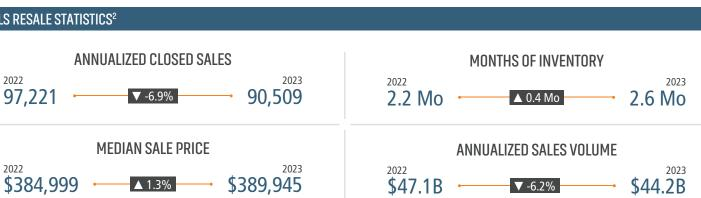


-6.0%

## **NEW HOUSING TRENDS<sup>1</sup>**



MLS RESALE STATISTICS<sup>2</sup>



45,958 2023 43,206

ANNUALIZED NEW HOME CLOSINGS

ANNUALIZED NEW HOME STARTS

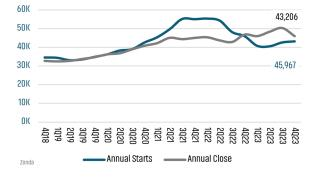
2022 46,805 -1.8% 2023 45,967

2022

AVERAGE NEW HOME PRICE



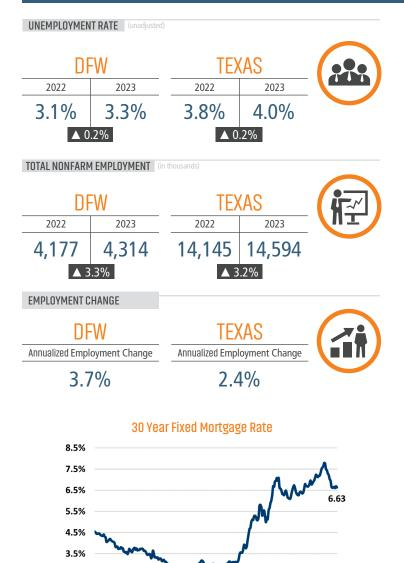
**Annual Starts vs Closings** 







## **ECONOMIC TRENDS<sup>3</sup>**



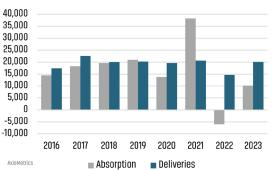
St. Louis Fed

2.5%

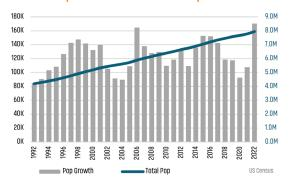




Dec-18 Jun-19 Sep-19 Sep-19 Sep-19 Jun-20 Jun-20 Dec-20 Dec-20 Jun-21 Jun-21 Jun-22 Sep-23 Sep-24 Sep-25 Sep-25 Sep-25 Sep-25 Sep-25 Sep-25 Sep-25 Sep-25 Se



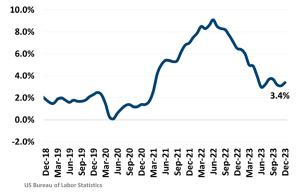
Population Growth & Total Population



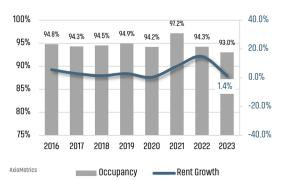
**Change in Employment** 







## **Occupancy & Rent Growth**







85+ Specialized Advisors



45+ Staff Professionals



SCOTTSDALE, AZ CASA GRANDE, AZ PRESCOTT, AZ TUCSON, AZ IRVINE, CA BAY AREA, CA PASADENA, CA ROSEVILLE, CA SAN DIEGO, CA SANTA BARBARA, CA VALENCIA, CA LODI, CA DENVER, CO JACKSONVILLE, FL ORLANDO, FL TAMPA, FL ATLANTA, GA BOISE, ID KANSAS CITY, KS/MO CHARLOTTE, NC LAS VEGAS, NV RENO, NV GREENVILLE, SC NASHVILLE, TN AUSTIN, TX DALLAS-FORT WORTH, TX HOUSTON, TX SALT LAKE CITY, UT BELLEVUE, WA <u>FUTURE OFFICES</u> ALBUQUERQUE, NM CHARLESTON, SC COLORADO SPRINGS, CO

RALEIGH-DURHAM, NC SAN ANTONIO, TX

Dallas/Fort Worth Market Team Landry Burdine | lburdine@landadvisors.com Austin Reilly | areilly@landadvisors.com Josh Watson | jwatson@landadvisors.com 5600 Clearfork Main, Suite 170, Fort Worth, Texas 76102 Phone: 214.550.1550 LandAdvisors.com



The information contained herein is from sources deemed reliable. We have no reason to doubt its accuracy but do not guarantee it. It is the responsibility of the person reviewing this information to independently verify i