
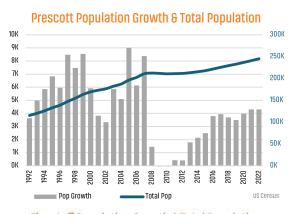
NORTHERN ARIZONA MARKET REPORT

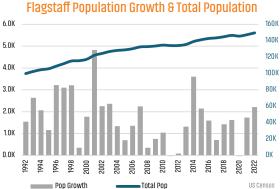


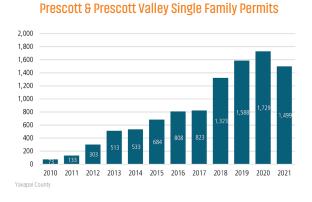




HOUSING HIGHLIGHTS









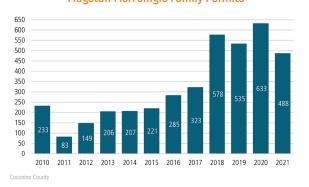




PRESCOTT SF MEDIAN RESALE HOME PRICE 3



Flagstaff MSA Single Family Permits



MLS RESALE STATISTICS

PRESCOTT TRI-CITY AREA¹

PRESCOTT MSA SF HOME SALES YTD

PRESCOTT MSA DAYS ON MARKET

FLAGSTAFF AREA³

FLAGSTAFF MSA SF HOME SALES YTD

FLAGSTAFF DAYS ON MARKET

83 Days - 118 Days



ECONOMIC TRENDS³

UNEMPLOYMENT RATE (unadjusted)


PRESCOTT	
2022	2023
3.5%	3.7%
▲ 0.2%	

2022 2023 4.4% 4.5% ▲ 0.1%



TOTAL NONFARM EMPLOYMENT (in thousands)

PRESCOTT	
2022	2023
69.9	70.4
A 0.7%	





EMPLOYMENT CHANGE

PRESCOTI

Annualized Employment Change

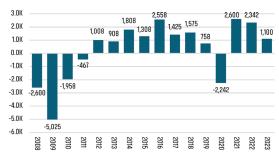
2.2%

FLAGSTAFF

Annualized Employment Change

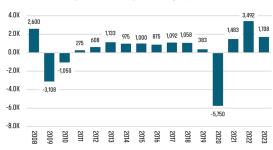
3.0%

Prescott Change in Employment



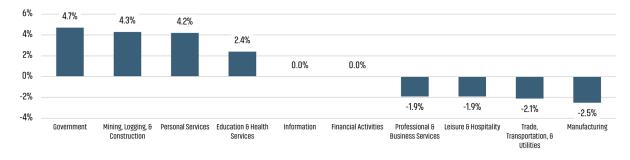
AZ Office of Economic Opp average YOY monthly employment change.

Flagstaff Change in Employment



AZ Office of Economic Opp average YOY monthly employment change

30 Year Fixed Mortgage Rate





Absorption & Deliveries



THE NATION'S LEADING LAND BROKERAGE & ADVISORY FIRM









30 Offices Across the Nation

85+ Specialized Advisors

45+ Staff Professionals

\$15+ Billion in Sales Since 2017

SCOTTSDALE, AZ

CASA GRANDE, AZ

PRESCOTT, AZ

TUCSON, AZ

IRVINE, CA

BAY AREA, CA

PASADENA, CA

ROSEVILLE, CA

SAN DIEGO, CA

SANTA BARBARA, CA

VALENCIA, CA

LODI, CA

DENVER, CO

JACKSONVILLE, FL

ORLANDO, FL

TAMPA, FL

ATLANTA, GA

BOISE, ID

KANSAS CITY, KS/MO

CHARLOTTE, NC

LAS VEGAS, NV

RENO, NV

GREENVILLE, SC

NASHVILLE, TN

AUSTIN, TX

DALLAS-FORT WORTH, TX

HOUSTON, TX

SALT LAKE CITY, UT

BELLEVUE, WA

FUTURE OFFICES

ALBUQUERQUE, NM

CHARLESTON, SC

COLORADO SPRINGS, CO RALEIGH-DURHAM, NC

SAN ANTONIO, TX

Northern Arizona Market Advisor **Capri Barney** | cbarney@landadvisors.com

4900 North Scottsdale Road, Suite 3000 Scottsdale, Arizona 85251

Phone: 928.445.4457 | Fax: 480.483.0000

LandAdvisors.com

