UTAH MARKET REPORT





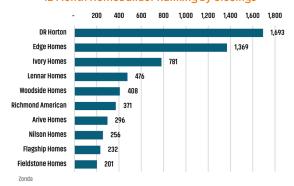


NEW HOUSING TRENDS¹

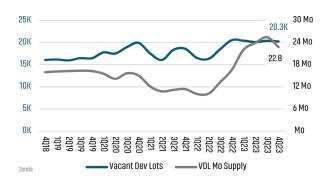
■ Single Family

■ Multifamily

12 Month Homebuilder Ranking by Closings



Vacant Developed Lot Supply



14,833 2022 14,833 10,678 T -28.0% SF NEW HOME CLOSINGS -19.9% MEDIAN SINGLE FAMILY NEW HOME PRICE

MEDIAN FAMILY INCOME - SALT LAKE CITY

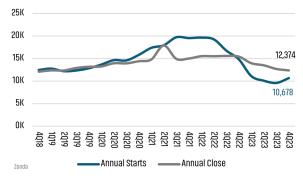
\$642,133

\$618,235

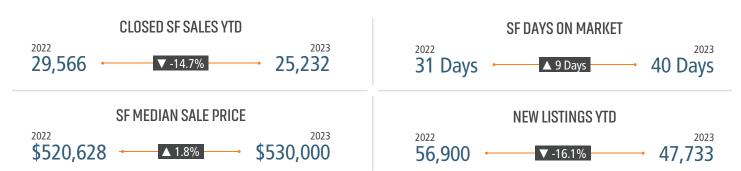
2022 Q3: \$93,800 2023 Q3: \$103,600







MLS RESALE STATISTICS²







ECONOMIC TRENDS³

UNEMPLOYMENT RATE (unadjusted)

SALT LAKE CITY	
2022	2023
2.1%	2.5%
▲ 0.4%	

UTAH 2022 2023 2.4% 2.8% ▲ 0.4%



TOTAL NONFARM EMPLOYMENT (in thousands)

SALI LA	KE CITY
2022	2023
711.3	725.5
▲ 2.0%	





EMPLOYMENT CHANGE

SALT LAKE CITY

Annualized Employment Change

3.5%

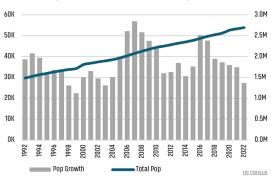
Annualized Employment Change

2.9%









Change in Employment



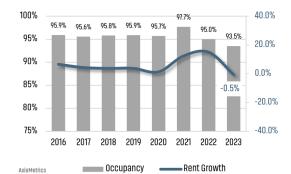
US Inflation Rate



MULTIFAMILY STATISTICS

Absorption & Deliveries





Occupancy & Rent Growth

Sources: (3) Bureau of Labor Statistics *Seasonally Adjusted

THE NATION'S LEADING LAND BROKERAGE & ADVISORY FIRM









30 Offices Across the Nation

85+ Specialized Advisors

45+ Staff Professionals

\$15+ Billion in Sales Since 2017

SCOTTSDALE, AZ CASA GRANDE, AZ PRESCOTT, AZ TUCSON, AZ IRVINE, CA BAY AREA, CA

PASADENA, CA ROSEVILLE, CA

SAN DIEGO, CA

SANTA BARBARA, CA

VALENCIA, CA

LODI, CA

DENVER, CO

JACKSONVILLE, FL

ORLANDO, FL

TAMPA, FL ATLANTA, GA BOISE, ID KANSAS CITY, KS/MO CHARLOTTE, NC LAS VEGAS, NV RENO, NV GREENVILLE, SC NASHVILLE, TN AUSTIN, TX DALLAS-FORT WORTH, TX

HOUSTON, TX

SALT LAKE CITY, UT

BELLEVUE, WA

FUTURE OFFICES ALBUQUERQUE, NM CHARLESTON, SC COLORADO SPRINGS, CO RALEIGH-DURHAM, NC SAN ANTONIO, TX

Salt Lake City Market Advisor Zachary Hartman | zadfhartman@landadvisors.com 2265 E Murray Holladay Rd, Suite 206, Holladay, Utah 84117 Office: 801.704.1626 | Cell: 801.573.9181

