# **HOUSTON** MARKET REPORT MARKET INSIGHTS · 1Q24 14.7% \$449,007 **Houston Unemployment Rate** YoY New Home Closings Down

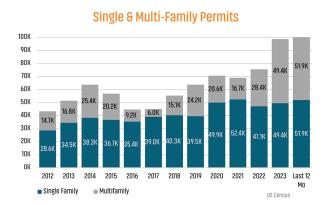
LANDADVISORS.COM

Land Advisors ORGANIZATION

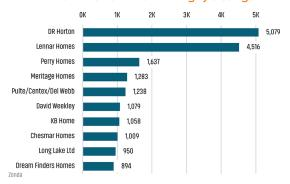




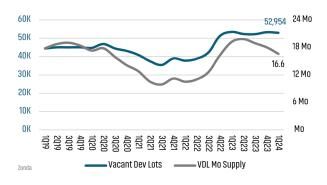
#### NEW HOUSING TRENDS<sup>1</sup>



#### 12 Month Homebuilder Ranking by Closings



#### **Vacant Developed Lot Supply**



#### ANNUALIZED NEW HOME STARTS



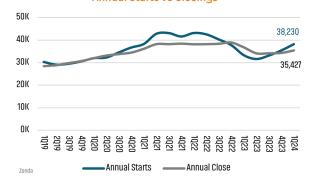
#### ANNUALIZED NEW HOME CLOSINGS



#### AVERAGE NEW HOME PRICE



#### **Annual Starts vs Closings**



#### MLS RESALE STATISTICS - SINGLE FAMILY HOMES<sup>2</sup>

#### ANNUALIZED CLOSED SALES MONTHS OF INVENTORY Mar 2023 Mar 2024 Mar 2023 Mar 2024 94,417 86,323 2.4 Mo 3.3 Mo MEDIAN SALE PRICE ANNUALIZED SALES VOLUME Mar 2023 Mar 2024 Mar 2023 Mar 2024 \$319,000 \$330,000 \$38.8B \$35.6B





#### **ECONOMIC TRENDS**<sup>3</sup>

#### UNEMPLOYMENT RATE (unadjusted)

HOUSTON		
Mar 2023	Mar 2024	
4.3%	4.3%	

## TEXAS Mar 2023 Mar 2024 4.0% 3.9%

▼ -0.1%



TOTAL NONFARM EMPLOYMENT (in thousands)

0.0%

UTAL NUNFARM EMPLUYMENT	

HOU	STON
Mar 2023	Mar 2024

Mar 2023	Mar 2024
3,465	3,524

Mar 2023 Ma

Mar 2023 Mar 2024 14,394 14,590



**▲** 1.7%

EMPLOYMENT CHANGE

HOUSTON

Applicate Employment Change

Annualized Employment Change

2.8%

#### **TFXAS**

Annualized Employment Change

2.4%



#### Population Growth & Total Population







#### **US Inflation Rate**

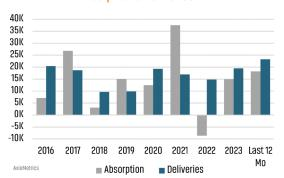


#### 30 Year Fixed Mortgage Rate



#### **MULTIFAMILY STATISTICS**

#### **Absorption & Deliveries**



Sources: (3) Bureau of Labor Statistics \*Seasonally Adjusted

#### Occupancy & Rent Growth



### THE NATION'S LEADING LAND BROKERAGE & ADVISORY FIRM









30 Offices Across the Nation

85+ Specialized Advisors

45+ Staff Professionals

\$15 + Billion in Sales Since 2017

PHOENIX, AZ (HQ)

CASA GRANDE, AZ

PRESCOTT, AZ

TUCSON, AZ

BAY AREA, CA

IRVINE, CA

LODI, CA

PASADENA, CA

ROSEVILLE, CA

SACRAMENTO VALLEY, CA

SAN DIEGO, CA

SANTA BARBARA, CA

VALENCIA, CA

DENVER, CO

JACKSONVILLE, FL

ORLANDO, FL

TAMPA, FL

ATLANTA, GA

BOISE, ID

KANSAS CITY, KS/MO

CHARLOTTE, NC

LAS VEGAS, NV

RENO, NV

GREENVILLE, SC

NASHVILLE, TN

AUSTIN, TX

DALLAS-FORT WORTH, TX

HOUSTON, TX

SALT LAKE CITY, UT

BELLEVUE, WA

**FUTURE OFFICES** 

ALBUQUERQUE, NM

CHARLESTON, SC

COLORADO SPRINGS, CO

RALEIGH-DURHAM, NC SAN ANTONIO, TX

Houston Market Team

Kirk Laguarta | klaguarta@landadvisors.com **Duane Heckmann** | dheckmann@landadvisors.com

Nate Jackson | njackson@landadvisors.com

820 Gessner Road, Suite 950, Houston, Texas 77024

Phone: 713.647.7800 | Fax: 713.647.7830

