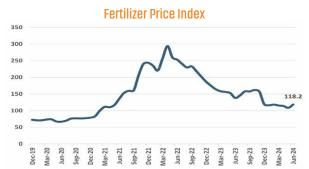






CROP TRENDS





\$220.00 \$224Q2 \$190.00

76.7% **A** \$23.85

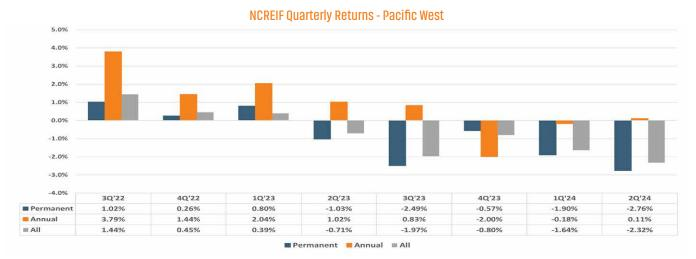


MILK \$/CWT

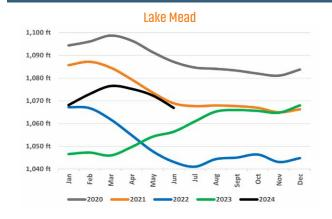
LETTUCE \$/CWT

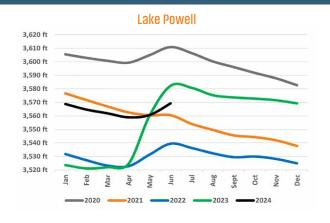


\$19.60 2024Q2 \$22.80



WATER ELEVATION (FEET)

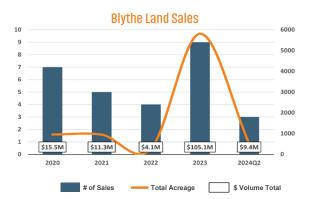


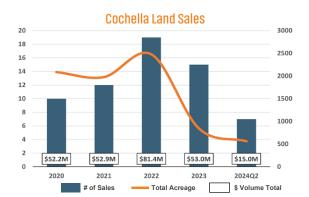


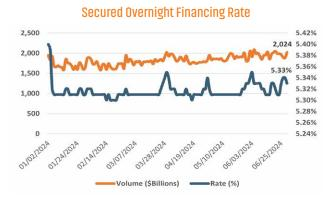




ECONOMIC TRENDS

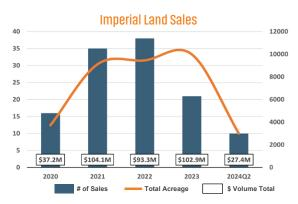


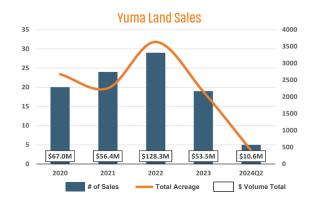
















THE NATION'S LEADING LAND BROKERAGE & ADVISORY FIRM









30 Offices Across the Nation

85+ Specialized Advisors

45+ Staff Professionals

\$15+ Billion in Sales Since 2017

PHOENIX, AZ (HQ)
CASA GRANDE, AZ
PRESCOTT, AZ
TUCSON, AZ
BAY AREA, CA
IRVINE, CA
LODI, CA

PASADENA, CA ROSEVILLE, CA SACRAMENTO VALLEY, CA SAN DIEGO, CA SANTA BARBARA, CA VALENCIA, CA DENVER, CO

JACKSONVILLE, FL

ORLANDO, FL
TAMPA, FL
ATLANTA, GA
BOISE, ID
KANSAS CITY, KS/MO
CHARLOTTE, NC
LAS VEGAS, NV
RENO, NV
GREENVILLE, SC
NASHVILLE, TN
AUSTIN, TX
DALLAS-FORT WORTH, TX
HOUSTON, TX
SALT LAKE CITY, UT
BELLEVUE, WA

FUTURE OFFICES

ALBUQUERQUE, NM

CHARLESTON, SC

COLORADO SPRINGS, CO

RALEIGH-DURHAM, NC

SAN ANTONIO, TX

Agriculture Market Team

Bobby Wuertz | bwuertz@landadvisors.com | DRE #01994063

Carlin Keck | ckeck@landadvisors.com

4900 N Scottsdale Rd, Suite 400, Scottsdale, AZ 85251

Phone: 480.483.8100 LandAdvisors.com

