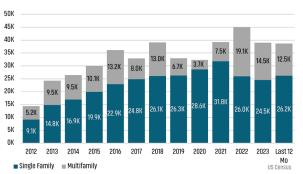
ATLANTA MARKET REPORT





NEW HOUSING TRENDS

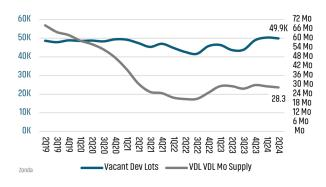
Single & Multi-Family Permits



Homebuilder Ranking by Closings 2020



Vacant Developed Lot Supply



ANNUALIZED NEW HOME STARTS¹



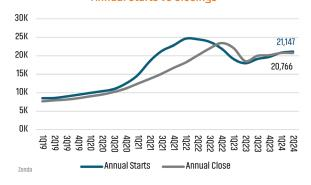
ANNUALIZED NEW HOME CLOSINGS 1



AVERAGE NEW HOME PRICE 1



Annual Starts vs Closings



MLS RESALE STATISTICS¹

SF ANNUALIZED CLOSED SALES



MEDIAN SALE PRICE

MONTHS OF INVENTORY

Jun 2023 1.9 Mo 1.6 Mo 3.5 Mo

ACTIVE LISTINGS





ECONOMIC TRENDS³

UNEMPLOYMENT RATE (unadjusted)

ATLANTA	
Jun 2023	Jun 2024
3.4%	3.9%

3.9% **▲** 0.5%

Jun 2023 Jun 2024 3.2% 3.3%

▲ 0.1%



ATLANTA Jun 2023 Jun 2024

3,171 3,126

Jun 2023 Jun 2024 5,140 5,214

▲ 1.4%

EMPLOYMENT CHANGE

ATLANTA

Annualized Employment Change

1.7%

GEORGIA

Annualized Employment Change

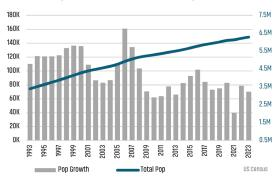
1.6%

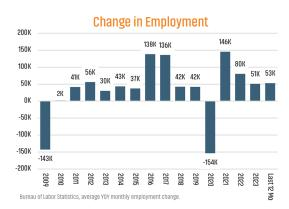


30 Year Fixed Mortgage Rate



Population Growth & Total Population



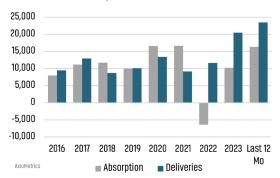


US Inflation Rate



MULTIFAMILY STATISTICS

Absorption & Deliveries



Occupancy & Rent Growth



THE NATION'S LEADING LAND BROKERAGE & ADVISORY FIRM









30 Offices Across the Nation

85+ Specialized Advisors

45+ Staff Professionals

\$15+ Billion in Sales Since 2017

PHOENIX, AZ (HQ)

CASA GRANDE, AZ

PRESCOTT, AZ

TUCSON, AZ

BAY AREA, CA

IRVINE, CA

LODI, CA

PASADENA, CA

ROSEVILLE, CA

SACRAMENTO VALLEY, CA

SAN DIEGO, CA

SANTA BARBARA, CA

VALENCIA, CA

DENVER, CO

JACKSONVILLE, FL

ORLANDO, FL

TAMPA, FL

ATLANTA, GA

BOISE, ID

KANSAS CITY, KS/MO

CHARLOTTE, NC

LAS VEGAS, NV

RENO, NV

GREENVILLE, SC

NASHVILLE, TN

AUSTIN, TX

DALLAS-FORT WORTH, TX

HOUSTON, TX

SALT LAKE CITY, UT

BELLEVUE, WA

FUTURE OFFICES

ALBUQUERQUE, NM

CHARLESTON, SC

COLORADO SPRINGS, CO RALEIGH-DURHAM, NC

SAN ANTONIO, TX

Atlanta Market Advisor David Moore | dmoore@landadvisors.com 3400 Peachtree Road NE Ste 650 Atlanta, GA 30326

Office: 404.835.0350

