UTAH MARKET REPORT





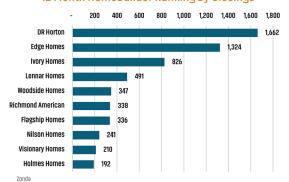


NEW HOUSING TRENDS¹

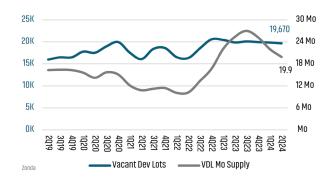
Single & Multi-Family Permits



12 Month Homebuilder Ranking by Closings



Vacant Developed Lot Supply



9,394 Jun 2024 11,843



MEDIAN SINGLE FAMILY NEW HOME PRICE

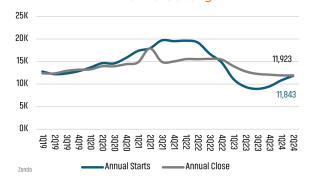


MEDIAN FAMILY INCOME - SALT LAKE CITY

2023 Q2: \$106,00 2024 Q2: \$115,500



Annual Starts vs Closings



MLS RESALE STATISTICS²







ECONOMIC TRENDS³

UNEMPLOYMENT RATE (unadjusted)

SALT LAKE CITY	
Jun 2023	Jun 2024
2.8%	3.6%

Jun 2023 Jun 2024 2.6% 3.0% ▲ 0.4%



▲ 0.8%

TOTAL NONFARM EMPLOYMENT (in thousands)

SALT LA	KE CITY
Jun 2023	Jun 2024

712.4 714.7

▼ -0.3%

Jun 2023 Jun 2024 1,745 1,744

EMPLOYMENT CHANGE

SALT LAKE CITY

Annualized Employment Change

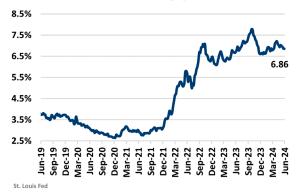
Annualized Employment Change

1.8%

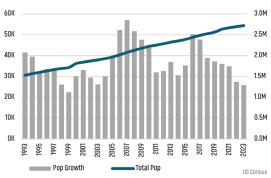
1.4%



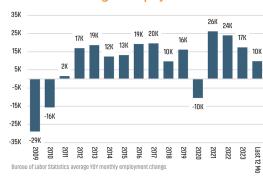
30 Year Fixed Mortgage Rate



Population Growth & Total Population



Change in Employment

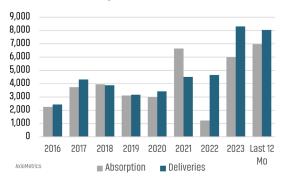


US Inflation Rate



MULTIFAMILY STATISTICS

Absorption & Deliveries



Sources: (3) Bureau of Labor Statistics *Seasonally Adjusted

Occupancy & Rent Growth



THE NATION'S LEADING LAND BROKERAGE & ADVISORY FIRM









30 Offices Across the Nation

85+ Specialized Advisors

45+ Staff Professionals

\$15+ Billion in Sales Since 2017

PHOENIX, AZ (HQ) CASA GRANDE, AZ PRESCOTT, AZ TUCSON, AZ BAY AREA, CA IRVINE, CA LODI, CA PASADENA, CA

ROSEVILLE, CA SACRAMENTO VALLEY, CA SAN DIEGO, CA SANTA BARBARA, CA VALENCIA, CA DENVER, CO JACKSONVILLE, FL

ORLANDO, FL TAMPA, FL ATLANTA, GA BOISE, ID KANSAS CITY, KS/MO CHARLOTTE, NC LAS VEGAS, NV RENO, NV GREENVILLE, SC NASHVILLE, TN AUSTIN, TX DALLAS-FORT WORTH, TX HOUSTON, TX SALT LAKE CITY, UT BELLEVUE, WA

FUTURE OFFICES ALBUQUERQUE, NM CHARLESTON, SC COLORADO SPRINGS, CO RALEIGH-DURHAM, NC SAN ANTONIO, TX

Salt Lake City Market Advisor Zachary Hartman | zhartman@landadvisors.com 2265 E Murray Holladay Rd, Suite 206, Holladay, Utah 84117 Office: 801.704.1626 | Cell: 801.573.9181

