### **SARASOTA - BRADENTON** MARKET REPORT Sarasota Unemployment Rate YoY New Home Starts Up YoY New Home Closings Up Average New Home Price Land Advisors® ORGANIZATION LANDADVISORS.COM





### NEW HOUSING TRENDS<sup>1</sup>

## Single & Multi-Family Permits 18K 15K 12K 9K 6K 21K 21K 2.3K 2.2K 4.0K 3.5K 1.1K 10.9K 10.6K 11.6K 2.7K 3.8K 4.7K 4.6K 4.0K 3.8K 4.7K 4.0K 4.0K 3.8K 4.7K 4.0K 4.0K

# 12 Month Homebuilder Ranking by Closings 0.0K 0.5K 1.0K 1.5K 2.0K DR Horton Lennar Homes Taylor Morrison Pulte/Centex/Oel Webb Neal Communities M/I Homes DIVosta Homes Meritage Homes Ryan Homes Westbay/Casa Fresca 253 Zonda

### 70K 96 Mo 61,288 60K 72 Mo 50K **4**0K 48 Mo 30K 20 K 24 Mo 10K OK Мо Vacant Dev Lots -VDL Mo Supply

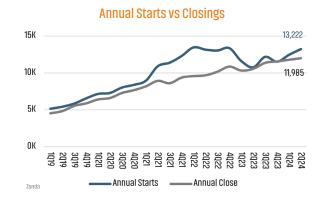
**Vacant Developed Lot Supply** 







AVERAGE NEW HOME PRICE









### **ECONOMIC TRENDS**<sup>3</sup>

### UNEMPLOYMENT RATE (unadjusted)

SARASOTA				
Jun 2023	Jun 2024			
3.1%	3.5%			

### FLORIDA Jun 2023 Jun 2024 2.8% 3.3%

▲ 0.5%



TOTAL NONFARM EMPLOYMENT (in thousands)

▲ 0.4%

INOINI AINI-I EI-II EO II-IEINI

SARASOTA				
Jun 2023	Jun 2024			
205.0	20F 1			

385.8	385.1		
<b>—</b> 0.20/			

▼ -0.2%

_				Λ
- Н		ואו		Δ
- 1	LU	ш	IU.	$\boldsymbol{\sqcap}$



▲ 0.1%

### **EMPLOYMENT CHANGE**

### SARASOTA

Annualized Employment Change

2.2%

### FLORIDA

Annualized Employment Change

1.8%



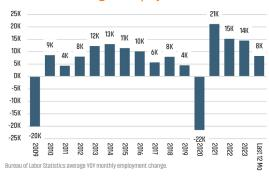
### 30 Year Fixed Mortgage Rate



### Population Growth & Total Population



### **Change in Employment**

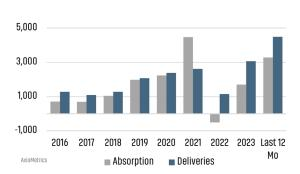


### **US Inflation Rate**



### **MULTIFAMILY STATISTICS**

### **Absorption & Deliveries**



Sources: (3) Bureau of Labor Statistics

### Occupancy & Rent Growth



### THE NATION'S LEADING LAND BROKERAGE & ADVISORY FIRM









30 Offices Across the Nation

85+ Specialized Advisors

45+ Staff Professionals

\$15+ Billion in Sales Since 2017

PHOENIX, AZ (HQ)

CASA GRANDE, AZ

PRESCOTT, AZ

TUCSON, AZ

BAY AREA, CA

IRVINE, CA

LODI, CA

PASADENA, CA

ROSEVILLE, CA

SACRAMENTO VALLEY, CA

SAN DIEGO, CA

SANTA BARBARA, CA

VALENCIA, CA

DENVER, CO

JACKSONVILLE, FL

ORLANDO, FL

TAMPA, FL

ATLANTA, GA

BOISE, ID

KANSAS CITY, KS/MO

CHARLOTTE, NC

LAS VEGAS, NV

RENO, NV

GREENVILLE, SC

NASHVILLE, TN

AUSTIN, TX

DALLAS-FORT WORTH, TX

HOUSTON, TX

SALT LAKE CITY, UT

BELLEVUE, WA

**FUTURE OFFICES** 

ALBUQUERQUE, NM

CHARLESTON, SC

COLORADO SPRINGS, CO

RALEIGH-DURHAM, NC SAN ANTONIO, TX

Tampa Bay Market Advisor

Nancy Surak, ALC, CCIM |

Nancy Surak, ALC, CCIM | nsurak@landadvisors.com

Licensed Florida Real Estate Broker

711 South Howard Avenue, Suite 200, Tampa, Florida 33606

Office: 813.448.1999 | Mobile: 813.299.2587

LandAdvisors.com

