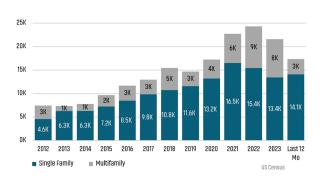




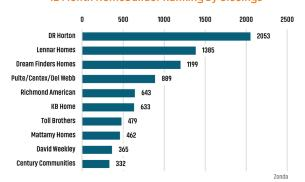


NEW HOUSING TRENDS¹

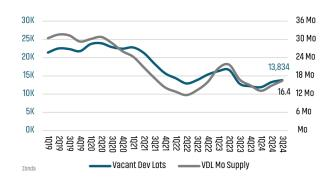
Single & Multi-Family Permits



12 Month Homebuilder Ranking by Closings



Vacant Developed Lot Supply



ANNUALIZED NEW HOME STARTS



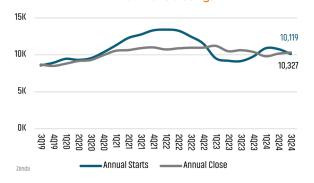
ANNUALIZED NEW HOME CLOSINGS



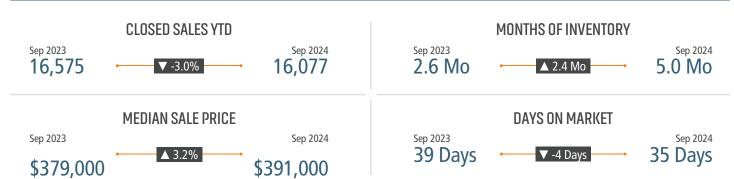
AVERAGE NEW HOME PRICE



Annual Starts vs Closings



MLS RESALE STATISTICS - JACKSONVILLE MSA SINGLE FAMILY HOMES²







ECONOMIC TRENDS³

UNEMPLOYMENT RATE (unadjusted)

Sep 2023 Sep 2024

3.2% 3.4% ▲ 0.2%

FLORIDA Sep 2023 Sep 2024

3.0% 3.3% ▲ 0.3%



TOTAL NONFARM EMPLOYMENT (in thousands)

JACKSONVILLE

Sep 2023 Sep 2024 823.7 827.6

▼ -0.5%

Sep 2023 Sep 2024 10,714 10,670

▼ -0.4%

EMPLOYMENT CHANGE

JACKSONVILLE

Annualized Employment Change

0.7%

FI ORIDA

Annualized Employment Change

1.0%



30 Year Fixed Mortgage Rate



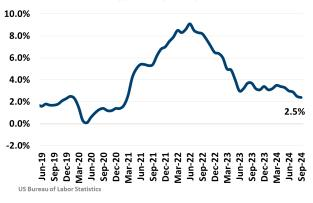
Population Growth & Total Population



Change in Employment

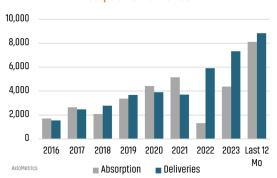


US Inflation Rate



MULTIFAMILY STATISTICS

Absorption & Deliveries



Sources: (3) Bureau of Labor Statistics *Seasonally Adjusted

Occupancy & Rent Growth



THE NATION'S LEADING LAND BROKERAGE & ADVISORY FIRM









30 Offices Across the Nation

85+ Specialized Advisors

45+ Staff Professionals

\$15+ Billion in Sales Since 2017

PHOENIX, AZ (HQ)

CASA GRANDE, AZ

PRESCOTT, AZ

TUCSON, AZ

BAY AREA, CA

IRVINE, CA

LODI, CA

PASADENA, CA

ROSEVILLE, CA

SACRAMENTO VALLEY, CA

SAN DIEGO, CA

SANTA BARBARA, CA

VALENCIA, CA

DENVER, CO

JACKSONVILLE, FL

ORLANDO, FL

TAMPA, FL

ATLANTA, GA

BOISE, ID

KANSAS CITY, KS/MO

CHARLOTTE, NC

LAS VEGAS, NV

RENO, NV

GREENVILLE, SC

NASHVILLE, TN

AUSTIN, TX

DALLAS-FORT WORTH, TX

HOUSTON, TX

SALT LAKE CITY, UT

BELLEVUE, WA

FUTURE OFFICES

ALBUQUERQUE, NM

CHARLESTON, SC

COLORADO SPRINGS, CO RALEIGH-DURHAM, NC

SAN ANTONIO, TX

Jacksonville Market Advisor

Logan Holz | Iholz@landadvisors.com

111 Solano Road Suite B, Ponte Vedra Beach, FL 32082

Office: 904.344.5700 | Mobile: 904.509.4608

LandAdvisors.com

