PHOENIX MARKET REPORT

MARKET INSIGHTS · 3Q24



Unemployment Rate



YoY New Home Permits Up



YoY New Home Closings Down



Median New Home Price



LANDADVISORS.COM

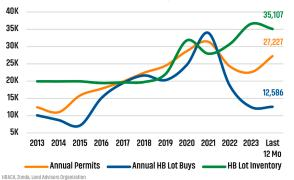




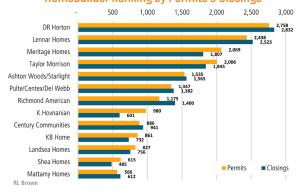
NEW HOUSING TRENDS¹

Single & Multi-Family Permits 40K 30K 2010 2021 2022 2023 Last 12 2012 2014 2015 2016 2017 2018 2019 2020 HBACA, US Census ■ Single Family ■ Multifamily

Finished Lot Inventory vs. Permits



Homebuilder Ranking by Permits & Closings



ANNUALIZED NEW HOME PERMITS¹

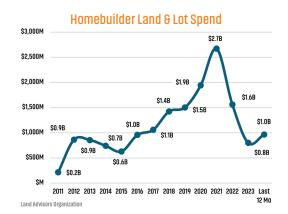


ANNUALIZED NEW HOME CLOSINGS²



MEDIAN NEW HOME PRICE²





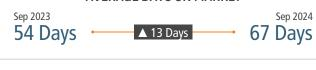
MLS RESALE STATISTICS²

ANNUALIZED SF CLOSED SALES Sep 2023 52,582 ▼ -0.3% 52,415

MEDIAN SALE PRICE

\$\frac{1.2\%}{464,440}\$\$\$ \$470,000

AVERAGE DAYS ON MARKET



MONTHS OF INVENTORY

Sep 2023 1.9 Mo 1.1 Mo 3.0 Mo





ECONOMIC TRENDS³

UNEMPLOYMENT RATE (unadjusted)

				ΝТ	11/
ועו	н.	Н	ы	N	ΙX
		U	ы	IV	IΛ

Sep 2023 Sep 2024 3.7% 3.4%

▼ -0.3%

ARIZONA

Sep 2023 Sep 2024 4.2% 3.5%

▼ -0.7%



TOTAL NONFARM EMPLOYMENT (in thousands)

PHOENIX

Sep 2023 Sep 2024 2,336 2,459

Sep 2023 Sep 2024 3,274 3,142



▲ 5.3%

▲ 4.2%

EMPLOYMENT CHANGE

PHOFNIX

Annualized Employment Change

Annualized Employment Change



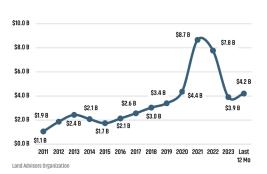
1.8%

2.1%

30 Year Fixed Mortgage Rate



Land Transactions Annual Volume



Change In Employment

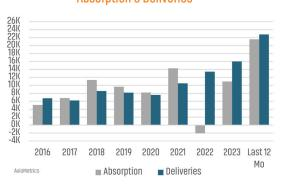


US Inflation Rate



MULTIFAMILY STATISTICS

Absorption & Deliveries



Occupancy & Rent Growth



THE NATION'S LEADING LAND BROKERAGE & ADVISORY FIRM









30 Offices Across the Nation

85+ Specialized Advisors

45+ Staff Professionals

\$15+ Billion in Sales Since 2017

PHOENIX, AZ (HQ)

CASA GRANDE, AZ

PRESCOTT, AZ

TUCSON, AZ

BAY AREA, CA

IRVINE, CA

LODI, CA

PASADENA, CA

ROSEVILLE, CA

SACRAMENTO VALLEY, CA

SAN DIEGO, CA

SANTA BARBARA, CA

VALENCIA, CA

DENVER, CO

JACKSONVILLE, FL

ORLANDO, FL

TAMPA, FL

ATLANTA, GA

BOISE, ID

KANSAS CITY, KS/MO

CHARLOTTE, NC

LAS VEGAS, NV

RENO, NV

GREENVILLE, SC

NASHVILLE, TN

AUSTIN, TX

DALLAS-FORT WORTH, TX

HOUSTON, TX

SALT LAKE CITY, UT

BELLEVUE, WA

FUTURE OFFICES

ALBUQUERQUE, NM

CHARLESTON, SC

COLORADO SPRINGS, CO RALEIGH-DURHAM, NC

SAN ANTONIO, TX

Corporate Headquarters 4900 North Scottsdale Road, Suite 3000 Scottsdale, Arizona 85251 Phone: 480.483.8100 | Fax: 480.483.0000

