# **UTAH** MARKET REPORT

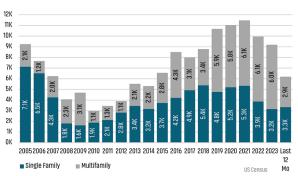




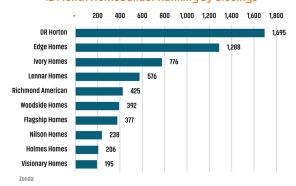


# NEW HOUSING TRENDS<sup>1</sup>

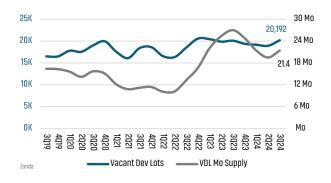
# Single & Multi-Family Permits



## 12 Month Homebuilder Ranking by Closings

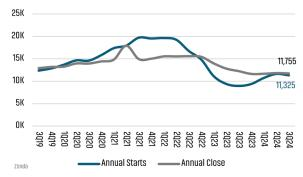


# **Vacant Developed Lot Supply**

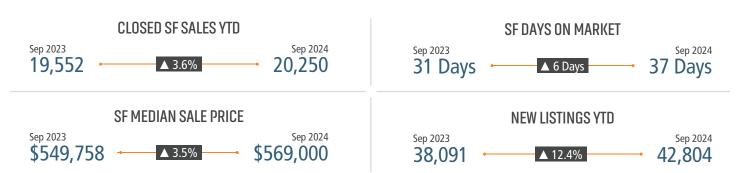








# MLS RESALE STATISTICS<sup>2</sup>







# **ECONOMIC TRENDS**<sup>3</sup>

#### UNEMPLOYMENT RATE (unadjusted)

SALT LAKE CITY	
Sep 2023	Sep 2024
2.6%	3.6%

## UTAH Sep 2023 Sep 2024 2.8% 3.5% ▲ 0.7%



TOTAL NONFARM EMPLOYMENT (in thousands)

▲ 1.0%

SALT LAKE CITY	
Sep 2023	Sep 2024
717 9	7133

1,752 1,739 ▼ -0.7%

Sep 2023



▼ -0.6%

#### EMPLOYMENT CHANGE

# SALT LAKE CITY

Annualized Employment Change

Annualized Employment Change

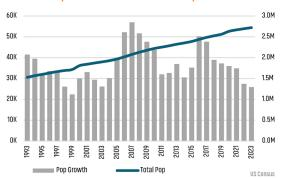
Sep 2024



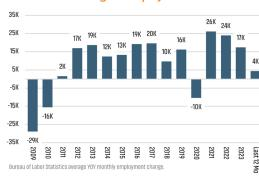
1.0%



#### Population Growth & Total Population



#### **Change in Employment**



#### **US Inflation Rate**



## **MULTIFAMILY STATISTICS**

# **Absorption & Deliveries**





\*Seasonally Adjusted

# Occupancy & Rent Growth



# THE NATION'S LEADING LAND BROKERAGE & ADVISORY FIRM









30 Offices Across the Nation

85+ Specialized Advisors

45+ Staff Professionals

\$15+ Billion in Sales Since 2017

PHOENIX, AZ (HQ) CASA GRANDE, AZ PRESCOTT, AZ TUCSON, AZ BAY AREA, CA IRVINE, CA LODI, CA PASADENA, CA

ROSEVILLE, CA SACRAMENTO VALLEY, CA SAN DIEGO, CA SANTA BARBARA, CA VALENCIA, CA DENVER, CO JACKSONVILLE, FL

ORLANDO, FL TAMPA, FL ATLANTA, GA BOISE, ID KANSAS CITY, KS/MO CHARLOTTE, NC LAS VEGAS, NV RENO, NV GREENVILLE, SC NASHVILLE, TN AUSTIN, TX DALLAS-FORT WORTH, TX HOUSTON, TX SALT LAKE CITY, UT BELLEVUE, WA

**FUTURE OFFICES** ALBUQUERQUE, NM CHARLESTON, SC COLORADO SPRINGS, CO RALEIGH-DURHAM, NC SAN ANTONIO, TX

Salt Lake City Market Advisor Zachary Hartman | zhartman@landadvisors.com 2265 E Murray Holladay Rd, Suite 206, Holladay, Utah 84117 Office: 801.704.1626 | Cell: 801.573.9181

