TAMPA MARKET REPORT









1000000

m

61

TALL DESCRIPTION OF THE REAL O

IN TRADE



LANDADVISORS.COM



TAMPA MARKET REPORT **3024**



▲ 6.0%

4.4%

13,326

12,760

ANNUALIZED SF NEW HOME STARTS

ANNUALIZED SF NEW HOME CLOSINGS

0.6%

AVERAGE NEW HOME PRICE

20K

15K

10K

5K

OK

Zonda

Sep 2023

Sep 2024

Sep 2023 \$515,341

Sep 2024

Annual Starts vs Closings

3 (22) 2

Annual Starts Annual Close

\$537,906

Sep 2023

Sep 2024 13,326

13,247

12,036

12,760

NEW HOUSING TRENDS¹



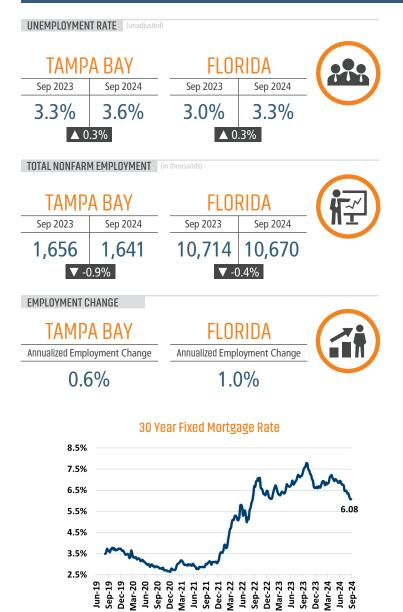
MLS RESALE STATISTICS - TAMPA MSA SINGLE FAMILY HOMES²







ECONOMIC TRENDS³

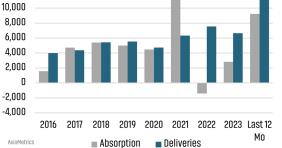


St. Louis Fed

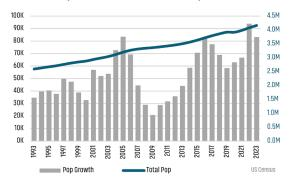
12,000

MULTIFAMILY STATISTICS

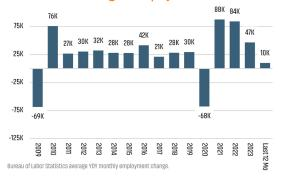




Population Growth & Total Population



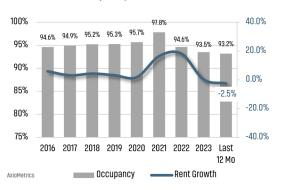
Change in Employment



US Inflation Rate



Occupancy & Rent Growth



THE NATION'S LEADING LAND BROKERAGE & ADVISORY FIRM









PHOENIX, AZ (HQ) CASA GRANDE, AZ PRESCOTT, AZ TUCSON, AZ BAY AREA, CA IRVINE, CA LODI, CA PASADENA, CA ROSEVILLE, CA SACRAMENTO VALLEY, CA SANTA BARBARA, CA VALENCIA, CA DENVER, CO JACKSONVILLE, FL 85+ Specialized Advisors

45+ Staff Professionals

ORLANDO, FL TAMPA, FL ATLANTA, GA BOISE, ID KANSAS CITY, KS/MO CHARLOTTE, NC LAS VEGAS, NV RENO, NV GREENVILLE, SC NASHVILLE, TN AUSTIN, TX DALLAS-FORT WORTH, TX HOUSTON, TX SALT LAKE CITY, UT BELLEVUE, WA <u>FUTURE OFFICES</u> ALBUQUERQUE, NM CHARLESTON, SC COLORADO SPRINGS, CO RALEIGH-DURHAM, NC SAN ANTONIO, TX

Tampa Bay Market Advisor Nancy Surak, ALC, CCIM | nsurak@landadvisors.com Licensed Florida Real Estate Broker 711 South Howard Avenue, Suite 200, Tampa, Florida 33606 Office: 813.448.1999 | Mobile: 813.299.2587 LandAdvisors.com



The information contained herein is from sources deemed reliable. We have no reason to doubt its accuracy but do not guarantee it. It is the responsibility of the person reviewing this information to independently verify i