UTAH MARKET REPORT

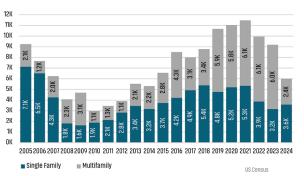




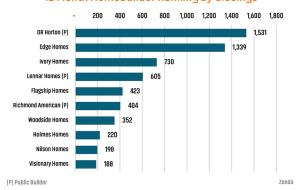


NEW HOUSING TRENDS¹

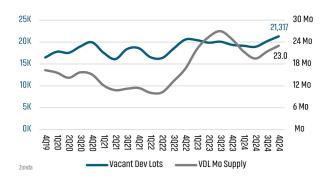
Single & Multi-Family Permits



12 Month Homebuilder Ranking by Closings



Vacant Developed Lot Supply



ANNUALIZED SF NEW HOME STARTS



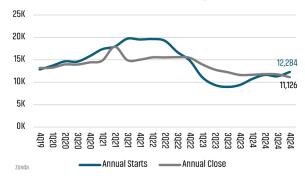
SF NEW HOME CLOSINGS



MEDIAN SINGLE FAMILY NEW HOME PRICE



Annual Starts vs Closings



MLS RESALE STATISTICS²







ECONOMIC TRENDS³

UNEMPLOYMENT RATE (unadjusted)

SALT LAKE CITY	
2023	2024
2.5%	3.0%
▲ 0.5%	

UTAH 2023 2024 2.8% 3.5% ▲ 0.7%



TOTAL NONFARM EMPLOYMENT (in thousands)

SALT LAKE CITY	
2023	2024
716.8	719.8
V 0.4%	





EMPLOYMENT CHANGE

SALT LAKE CITY

Annualized Employment Change

-0.1%

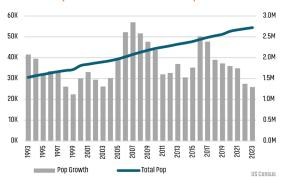
Annualized Employment Change

0.1%

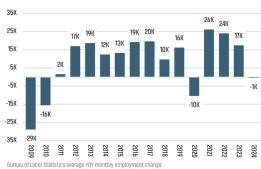




Population Growth & Total Population



Change in Employment

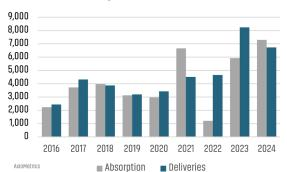


US Inflation Rate



MULTIFAMILY STATISTICS

Absorption & Deliveries





Occupancy & Rent Growth

THE NATION'S LEADING LAND BROKERAGE & ADVISORY FIRM









30 Offices Across the Nation

85+ Specialized Advisors

45+ Staff Professionals

\$15+ Billion in Sales Since 2017

PHOENIX, AZ (HQ) CASA GRANDE, AZ PRESCOTT, AZ TUCSON, AZ BAY AREA, CA IRVINE, CA LODI, CA PASADENA, CA

ROSEVILLE, CA SACRAMENTO VALLEY, CA SAN DIEGO, CA SANTA BARBARA, CA VALENCIA, CA DENVER, CO JACKSONVILLE, FL

ORLANDO, FL TAMPA, FL ATLANTA, GA BOISE, ID KANSAS CITY, KS/MO CHARLOTTE, NC LAS VEGAS, NV RENO, NV GREENVILLE, SC NASHVILLE, TN AUSTIN, TX DALLAS-FORT WORTH, TX HOUSTON, TX SALT LAKE CITY, UT BELLEVUE, WA

FUTURE OFFICES ALBUQUERQUE, NM CHARLESTON, SC COLORADO SPRINGS, CO RALEIGH-DURHAM, NC SAN ANTONIO, TX

Salt Lake City Market Advisor Zachary Hartman | zhartman@landadvisors.com 2265 E Murray Holladay Rd, Suite 206, Holladay, Utah 84117 Office: 801.704.1626 | Cell: 801.573.9181

