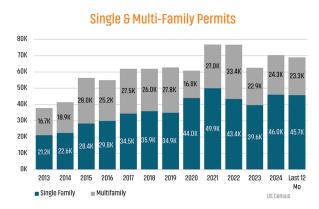
DALLAS/FORT WORTH MARKET REPORT SIGHTS:1Q25 3.8% YoY New Home Starts Up Avg New Home Price **DFW Unemployment Rate** YoY New Home Closings Up Land Advisors® LANDADVISORS.COM

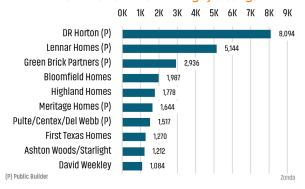




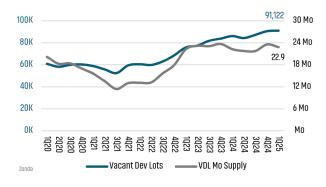
NEW HOUSING TRENDS¹



12 Month Homebuilder Ranking by Closings



Vacant Developed Lot Supply



ANNUALIZED NEW HOME STARTS



ANNUALIZED NEW HOME CLOSINGS



AVERAGE NEW HOME PRICE



Annual Starts vs Closings



MLS RESALE STATISTICS²







ECONOMIC TRENDS³

UNEMPLOYMENT RATE (unadjusted)

DFW	
Mar 2024	Mar 2025
3.8%	3.8%
0.0%	

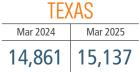
TEXAS Mar 2024 Mar 2025 4.0% 4.1%



TOTAL NONFARM EMPLOYMENT (in thousands)

DFW	
Mar 2024	Mar 2025
4,279	4,363
▲ 2.0%	

DEW





EMPLOYMENT CHANGE

DFW	
Annualized Employment Change	

2.3%

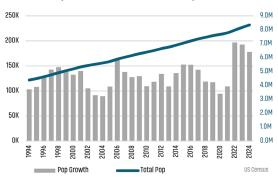
ed Employment Change Annualized Employm



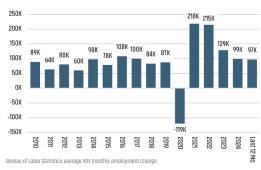
00 Voor Fived Mortgage Date



Population Growth & Total Population



Change in Employment

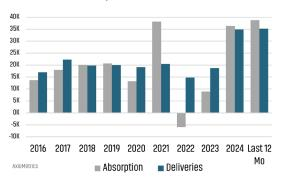


US Inflation Rate



MULTIFAMILY STATISTICS

Absorption & Deliveries



Occupancy & Rent Growth



THE NATION'S LEADING LAND BROKERAGE & ADVISORY FIRM









30 Offices Across the Nation

85+ Specialized Advisors

45+ Staff Professionals

\$15 + Billion in Sales Since 2017

PHOENIX, AZ (HQ) CASA GRANDE, AZ

PRESCOTT, AZ

TUCSON, AZ

BAY AREA, CA

IRVINE, CA

LODI, CA

PASADENA, CA

ROSEVILLE, CA

SACRAMENTO VALLEY, CA

SAN DIEGO, CA

SANTA BARBARA, CA

VALENCIA, CA

DENVER, CO

JACKSONVILLE, FL

ORLANDO, FL

TAMPA, FL

ATLANTA, GA

BOISE, ID

KANSAS CITY, KS/MO

CHARLOTTE, NC

LAS VEGAS, NV

RENO, NV

GREENVILLE, SC

NASHVILLE, TN

AUSTIN, TX

DALLAS-FORT WORTH, TX

HOUSTON, TX

SALT LAKE CITY, UT

BELLEVUE, WA

FUTURE OFFICES

ALBUQUERQUE, NM

CHARLESTON, SC

COLORADO SPRINGS, CO RALEIGH-DURHAM, NC

SAN ANTONIO, TX

Dallas/Fort Worth Market Team

Landry Burdine | lburdine@landadvisors.com

Austin Reilly | areilly@landadvisors.com

Josh Watson | jwatson@landadvisors.com

5600 Clearfork Main, Suite 170, Fort Worth, Texas 76102

Phone: 214.550.1550

