## NORTHERN ARIZONA MARKET REPORT

# MARKET INSIGHTS • 1Q25











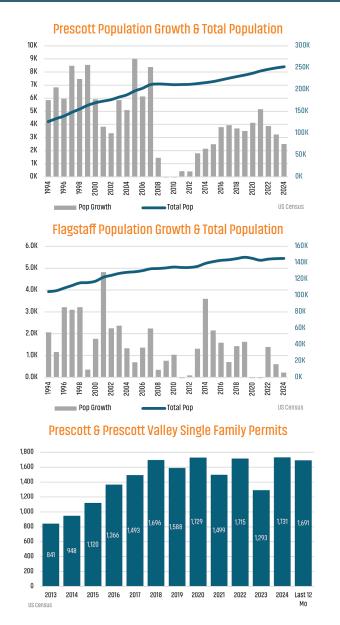
LANDADVISORS.COM



NORTHERN ARIZONA MARKET REPORT **1025** 



#### HOUSING HIGHLIGHTS



### Mar 2024<sup>1</sup> 1,404 ▲ 20.4% Mar 2025 1,691 FLAGSTAFF MSA NEW HOME PERMITS<sup>3</sup> Mar 2024 299 22.7% Mar 2025 367 PRESCOTT SF MEDIAN RESALE HOME PRICE <sup>3</sup> Mar 2024 \$635,950 -1.7% Mar 2025 \$625,000 **Flagstaff MSA Single Family Permits** 500 400 300 200 100 n 2012 2013 2014 2015 2016 2017 2018 2019 2020 2021 2022 2023 2024 Last 12 US Census

**FLAGSTAFF AREA<sup>3</sup>** 

FLAGSTAFF MSA SF HOME SALES YTD

▲ 8.1%

FLAGSTAFF DAYS ON MARKET

🔺 13 Days

Mar 2025

Mar 2025

**112 Days** 

292

Mar 2024

Mar 2024

99 Days

270

PRESCOTT MSA NEW HOME PERMITS<sup>2</sup>

#### MLS RESALE STATISTICS

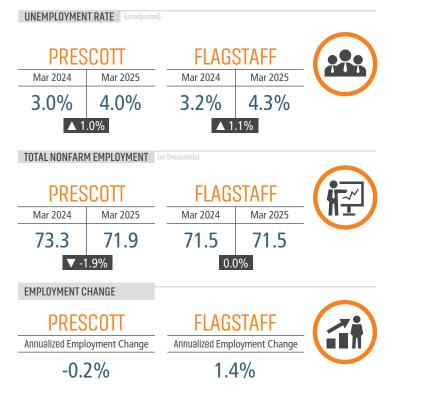




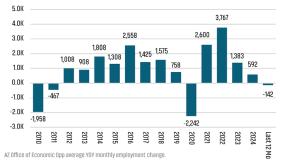
NORTHERN ARIZONA MARKET REPORT **1025** 



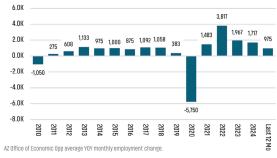
#### **ECONOMIC TRENDS<sup>3</sup>**



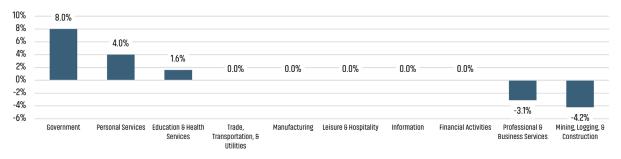
#### Prescott Change in Employment

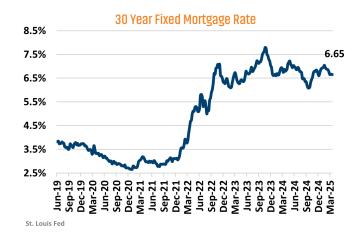


#### Flagstaff Change in Employment

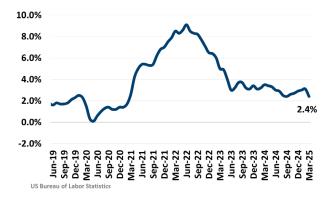


#### Change in Employment by Sector





**US Inflation Rate** 







85+ Specialized Advisors







PHOENIX, AZ (HQ) CASA GRANDE, AZ PRESCOTT, AZ TUCSON, AZ **BAY AREA, CA** IRVINE, CA LODI, CA PASADENA, CA **ROSEVILLE, CA** SACRAMENTO VALLEY, CA SAN DIEGO, CA SANTA BARBARA, CA VALENCIA, CA DENVER, CO JACKSONVILLE, FL

ORLANDO, FL TAMPA, FL ATLANTA, GA BOISE, ID KANSAS CITY, KS/MO CHARLOTTE, NC LAS VEGAS, NV RENO, NV **GREENVILLE, SC** NASHVILLE, TN AUSTIN, TX DALLAS-FORT WORTH, TX HOUSTON, TX SALT LAKE CITY, UT **BELLEVUE**, WA

**FUTURE OFFICES** ALBUQUERQUE, NM

CHARLESTON, SC COLORADO SPRINGS, CO RALEIGH-DURHAM, NC SAN ANTONIO, TX

Northern Arizona Market Advisor Capri Barney | cbarney@landadvisors.com 4900 North Scottsdale Road, Suite 3000 Scottsdale, Arizona 85251 Phone: 928.445.4457 | Fax: 480.483.0000

