NASHVILLE MARKET REPORT MARKET INSIGHTS · 1Q25 \$659,142 Nashville Unemployment Rate YoY New Home Starts Up YoY New Home Closings Up Land Advisors® LANDADVISORS.COM

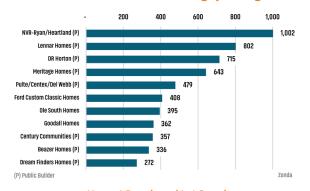




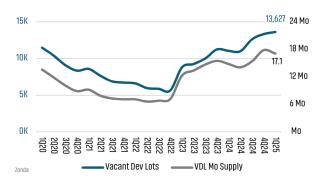
NEW HOUSING TRENDS¹

Single 8 Multi-Family Permits 35K 26K 20K 15K 10K 4K 7K 7K 7K 6K 12K 16K 9K 6K 6K 15K 7, K 7, K 10, K 10, K 2013 2014 2015 2016 2017 2018 2019 2020 2021 2022 2023 2024 Last 12 Mo

12 Month Homebuilder Ranking by Closings



Vacant Developed Lot Supply



ANNUALIZED NEW HOME STARTS Mar 2024 8.976



ANNUALIZED NEW HOME CLOSINGS

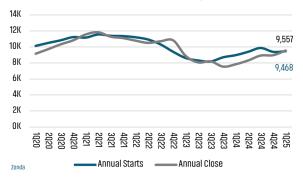




MEDIAN NEW HOME PRICE



Annual Starts vs Closings



MLS RESALE STATISTICS - NASHVILLE MSA SINGLE FAMILY HOMES²

ANNUALIZED CLOSED SALES

Mar 2024 **26,288**

▲ 2.2%

Mar 2025 **26,879** Mar 2024 **2.8 Mo**

▲ 0.9 Mo

MONTHS OF INVENTORY

Mar 2025 **3.7 Mo**

MEDIAN SALE PRICE

Mar 2024 **\$493,220**

▼ -0.7%

Mar 2025 \$490,000

DAYS ON MARKET

Mar 2024 **52 Days**



Mar 2025 **Days**





ECONOMIC TRENDS³

UNEMPLOYMENT RATE (unadjusted)

NASHVILLE	
Mar 2024	Mar 2025
2.6%	2.7%

2./% **▲** 0.1%

Mar 2024 Mar 2025

3.1% 3.6%

▲ 0.5%



TOTAL NONFARM EMPLOYMENT (in thousands)

NASHVILLE

Mar 2024 1,144 1,129

Mar 2024 Mar 2025 3,299 3,323

▲ 0.7%



NASHVILLE

Annualized Employment Change

1.3%

TENNESSEE

Annualized Employment Change

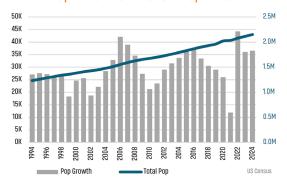
0.8%



30 Year Fixed Mortgage Rate



Population Growth & Total Population



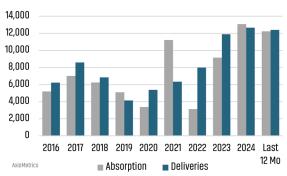


US Inflation Rate



MULTIFAMILY STATISTICS

Absorption & Deliveries



90% 0.0% 85% -1.9% -20.0% 80% 75% -40.0% 2016 2017 2018 2019 2020 2021 2022 2023 2024 Last

Occupancy & Rent Growth

94.9%

93.8% 94.5% 94.0%

12 Mn

Rent Growth

95.5%

94.7% 94.7%

40.0%

20.0%

Occupancy

100%

95%

Sources: (3) Bureau of Labor Statistics *Seasonally Adjusted

THE NATION'S LEADING LAND BROKERAGE & ADVISORY FIRM









30 Offices Across the Nation

85+ Specialized Advisors

45+ Staff Professionals

\$15+ Billion in Sales Since 2017

PHOENIX, AZ (HQ)
CASA GRANDE, AZ
PRESCOTT, AZ
TUCSON, AZ
BAY AREA, CA
IRVINE, CA
LODI, CA

PASADENA, CA
ROSEVILLE, CA
SACRAMENTO VALLEY, CA
SAN DIEGO, CA
SANTA BARBARA, CA
VALENCIA, CA
DENVER, CO
JACKSONVILLE, FL

ORLANDO, FL
TAMPA, FL
ATLANTA, GA
BOISE, ID
KANSAS CITY, KS/MO
CHARLOTTE, NC
LAS VEGAS, NV
RENO, NV
GREENVILLE, SC
NASHVILLE, TN
AUSTIN, TX
DALLAS-FORT WORTH, TX
HOUSTON, TX
SALT LAKE CITY, UT
BELLEVUE, WA

FUTURE OFFICES

ALBUQUERQUE, NM

CHARLESTON, SC

COLORADO SPRINGS, CO

RALEIGH-DURHAM, NC

SAN ANTONIO, TX

Nashville Market Team

Eric S. Deems | edeems@landadvisors.com

George Schubert | gschubert@landadvisors.com

3322 West End Avenue, Suite 610, Nashville, TN 37203

Phone: 615.845.9500

