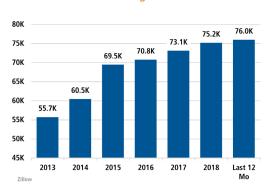
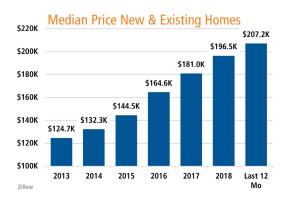




NEW HOUSING TRENDS¹

New & Existing Homes Sold







SINGLE FAMILY NEW HOME STARTS



> 11.3% ▲

SIGLE FAMILY NEW HOME CLOSINGS



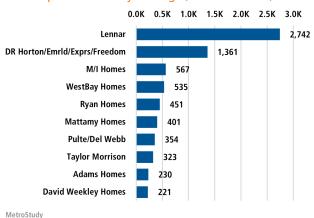
Q3 2018 190 Q3 2019 ,826

AVERAGE NEW HOME PRICE



7.1% 🛦

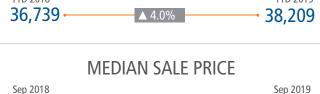
Top 10 Builders by Closings (Last 12 Months)



MLS RESALE STATISTICS - TAMPA MSA SINGLE FAMILY HOMES²

\$248,000

CLOSED SALES YTD 2018 36,739 ▲ 4.0% 38,209



\$232,500



ECONOMIC TRENDS³



TAMPA BAY Sep 2018 Sep 2019 3.2% 2.9%

▼ -0.3%

FLORIDA Sep 2018 Sep 2019 3.3% 3.0% V -0.3%

Sep 2019

TOTAL NONFARM EMPLOYMENT (in thousands)

TAMPA BAY

Sep 2018 Sep 2019 1,544.9 1,573.9

4.9 1,573.9 1

10,280.4 10,530.8 **A** 2.4%

Sep 2018

▲ 1.9%

TAMPA BAY

EMPLOYMENT GROWTH

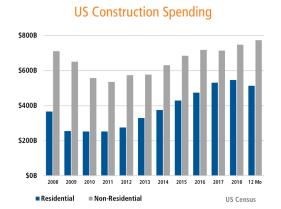
Annualized Employment Change

1.6%

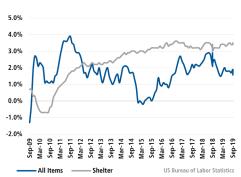
FLORIDA

Annualized Employment Change

2.4%



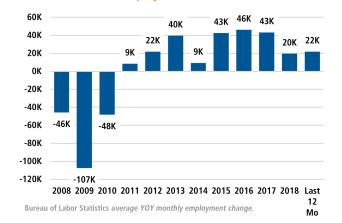




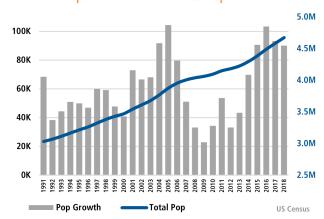
Healthy YOY Employment Growth Seen In

80	Manufacturing	5.9%
	Professional and Business Services	3.7%
Q A	Education and Health Services	3.3%
	Trade, Transportation, and Utilities	3.0%

Employment Growth



Population Growth & Total Population



The Nation's Leading Land Brokerage & Advisory Firm

Sales • Capital • M&A • Advisory

24 offices across the nation

65+ specialized advisors

35+ staff professionals

\$24+ billion in sales since 1987

SCOTTSDALE, AZ

CASA GRANDE, AZ

PRESCOTT,

TUCSON, AZ

IRVINE, CA

BAY AREA, CA

COACHELLA VALLEY, CA

DASADENIA CA

ROSEVILLE, CA

SAN DIEGO, CA

SANTA BARBARA, CA

VALENCIA CA

001 44100 51

TAMBA FI

BOISE, IF

CHARLOTTE NO

ALDIIOHEDOHE NIN

LAS VEGAS NI

RENO N

ALICTINI T

DALLAS-FORT WORTH TX

HOUSTON, TX

SAIT LAKE CITY II

BELLEVUE, WA

FUTURE OFFICES

DENVER, CO

AILANIA, GA

PORTLAND, OR

CHARLESTON, SC

DC - NORTHERN VIRGINIA

Tampa Bay Market Advisor:

Nancy Surak | nsurak@landadvisors.com 2202 N. West Shore Blvd, Suite 200, Tampa, Florida 33607

Office: 813.448.1999 | Mobile: 813.299.2587

LandAdvisors com

