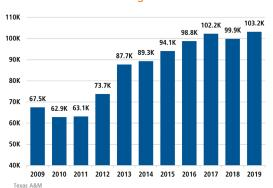




NEW HOUSING TRENDS¹

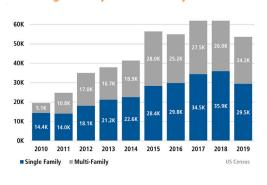
New & Existing Homes Sold



Median Price New & Existing Homes



Single Family & Multi-Family Permits



ANNUALIZED NEW HOME STARTS



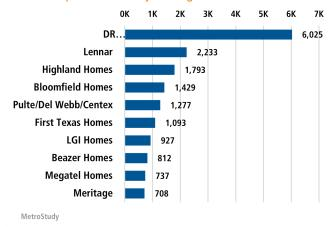
ANNUALIZED NEW HOME CLOSINGS



AVERAGE NEW HOME PRICE



Top 10 Builders by Closings - Last 12 Months



MLS RESALE STATISTICS²

CLOSED SALES LAST 12 MONTHS



MEDIAN SALE PRICE



MONTHS OF INVENTORY

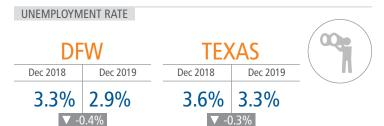


12 MONTH SALES VOLUME





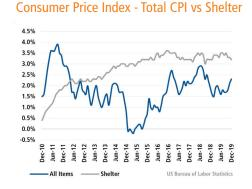
ECONOMIC TRENDS³







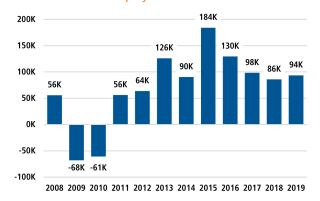




Healthy YOY Employment Growth Seen In

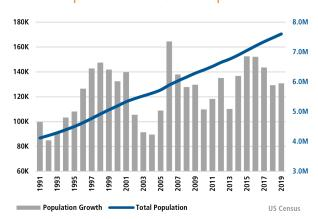
M	Mining, Logging, and Construction	8.6%
สน์	Financial Activities	5.9%
	Professional and Business Services	4.3%
Q	Education and Health Services	3.8%

Employment Growth



Bureau of Labor Statistics average YOY monthly employment change.

Population Growth & Total Population



The Nation's Leading Land Brokerage & Advisory Firm

24 offices across the nation

65+ specialized advisors

35+ staff professionals

\$24+ billion in sales since 1987

Dallas/Fort Worth Market Team:

Landry Burdine | Iburdine@landadvisors.com Austin Reilly | areilly@landadvisors.com

5600 Clearfork Main, Suite 170, Fort Worth, Texas 76102

Phone: 214.550.1550 | Fax: 214.550.1049

