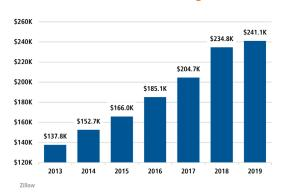




NEW HOUSING TRENDS¹



Median Price New & Existing Homes

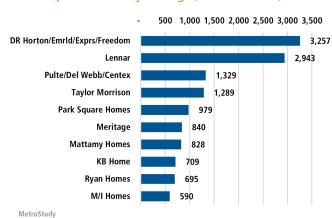


2018 27,999 2019 26,658 ANNUALIZED NEW HOME CLOSINGS





Top 10 Builders by Closings (Last 12 Months)



MLS RESALE STATISTICS - ORLANDO²



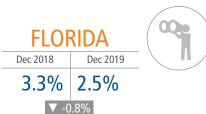


ECONOMIC TRENDS³

UNEMPLOYMENT RATE

ORLANDO Dec 2018 Dec 2019 3.0% 2.5%

▼ -0.5%



TOTAL NONFARM EMPLOYMENT (in thousands)

ORLANDO Dec 2018 Dec 2019

1,329.5 1,372.8

FLORIDA

Dec 2018 Dec 2019

8,989.9 9,204.0

EMPLOYMENT GROWTH

ORLANDO

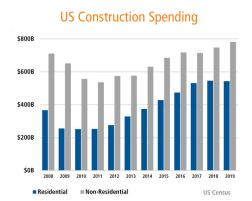
Annualized Employment Change*

3.4%

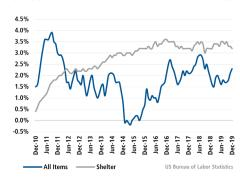
FLORIDA

Annualized Employment Change*

2.5%



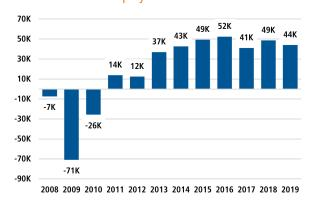
Consumer Price Index - Total CPI vs Shelter



Healthy YOY Employment Growth Seen In

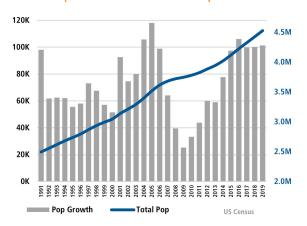
0	Manufacturing	7.1%
den.	Trade, Transportation, and Utilities	6.4%
Q \$	Education and Health Services	5.0%
ir	Personal Services	4.7%

Employment Growth



Bureau of Labor Statistics average YOY monthly employment change.

Population Growth & Total Population



The Nation's Leading Land Brokerage & Advisory Firm

Sales • Capital • M&A • Advisory

24 offices across the nation

65+ specialized advisors

35+ staff professionals

\$24+ billion in sales since 1987

SCOTTSDALE, AZ

CASA GRANDE, AZ

PRESCOTT,

TUCSON, AZ

IRVINE, CA

BAY AREA, CA

COACHELLA VALLEY, CA

PASADENA, CA

ROSEVILLE CA

SAN DIEGO, CA

SANTA BARBARA, CA

VALENCIA, CA

ODLANDO E

TAMPA. FI

BOISE, ID

CHARLOTTE, NO

ALBUQUERQUE, NN

LAS VEGAS, N

RENO, N

ALISTIN T

DALLAS-FORT WORTH TX

HOUSTON T

SALT LAKE CITY LIT

BELLEVUE, WA

FUTURE OFFICES

DENVER, CO

ATLANTA, GA

PORTLAND, OR

CHARLESTON, SC

DC - NORTHERN VIRGINIA

Orlando Market Team:

Steve Flanagan | sflanagan@landadvisors.com Mike Ripley | mripley@landadvisors.com 399 Carolina Ave, Suite 200, Winter Park, Florida 32789

Phone: 407.425.5988 | Fax: 407.425.5989

LandAdvisors.com

