# **RENO** MARKET REPORT



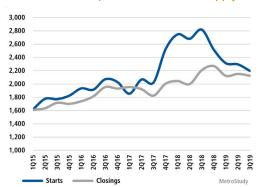




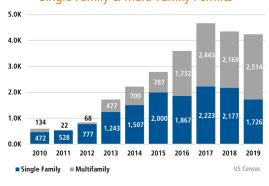
# **NEW HOUSING TRENDS<sup>1</sup>**



## Vacant Developed Lots & Months Supply



## Single Family & Multi-Family Permits



### ANNUALIZED NEW HOME STARTS



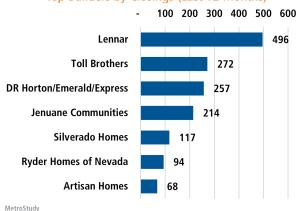
#### ANNUALIZED NEW HOME CLOSINGS



#### AVG NEW HOME BASE PRICE



# Top Builders by Closings (Last 12 Months)



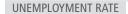
# **MLS RESALE STATISTICS<sup>2</sup>**







# **ECONOMIC TRENDS<sup>3</sup>**



RENO		
Dec 2018	Dec 2019	
3.4%	2.6%	



# TOTAL NONFARM EMPLOYMENT (in thousands)

RENO		
Dec 2018	Dec 2019	
<b>254.6</b>	<b>264.1</b>	





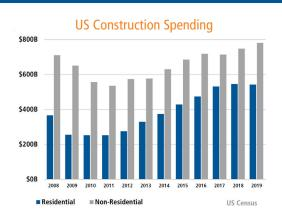


6.6%

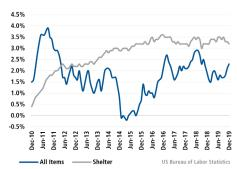
# **NEVADA**

Annualized Employment Change\*

3.2%



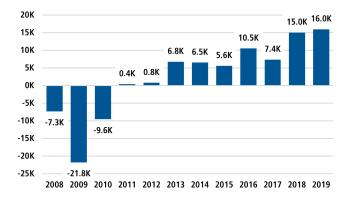




# Healthy YOY Employment Growth Seen In

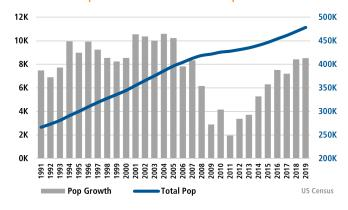
dian.	Trade, Transportation, and Utilities	7.1%
000	Manufacturing	4.3%
	Information	3.4%
สน์	Financial Activities	3.4%

#### **Employment Growth**



Bureau of Labor Statistics average YOY monthly employment change.

#### Population Growth & Total Population



# The Nation's Leading Land Brokerage & Advisory Firm

Sales • Capital • M&A • Advisory

24 offices across the nation

65+ specialized advisors

35+ staff professionals

\$24+ billion in sales since 1987

SCOTTSDALE, AZ

CASA GRANDE, AZ

PRESCOTT,

TUCSON, AZ

IRVINE, CA

BAY AREA, CA

COACHELLA VALLEY, CA

DACADENIA CA

ROSEVILLE CA

SAN DIFGO. CA

SANTA BARBARA, CA

VALENCIA CA

001 44100 5

DOICE IF

IADIOTTE NO

I DI I OLIF DOLIF NIN

LAS VEGAS NV

RENO N

...., ...

AUSTIN, IA

DALLAS-FORT WORTH, TX

HOUSTON, TX

SALT LAKE CITY, UT

BELLEVUE, WA

**FUTURE OFFICES** 

DENVER, CC

ATLANTA, GA

PORTLAND, OF

CHARLESTON, SC

DC - NORTHERN VIRGINIA

Reno-Sparks Market Advisor:

Rick Hildreth | rhildreth@landadvisors.com 200 South Virginia Street, 8th Floor, Reno, Nevada 89501

Phone: 775-398-3049 | LandAdvisors.com

