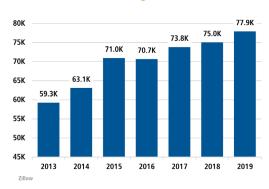
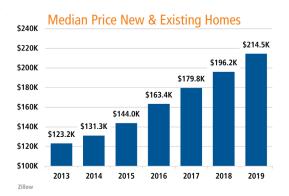


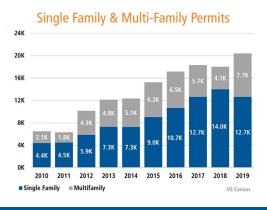


NEW HOUSING TRENDS¹

New & Existing Homes Sold





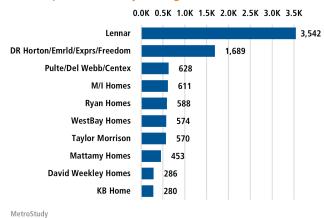


SINGLE FAMILY NEW HOME STARTS 2018 11,628 2019 12,754 SIGLE FAMILY NEW HOME CLOSINGS





Top 10 Builders by Closings (Last 12 Months)



MLS RESALE STATISTICS - TAMPA MSA SINGLE FAMILY HOMES²



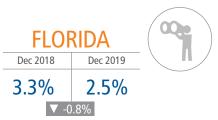


ECONOMIC TRENDS³

UNEMPLOYMENT RATE

TAMPA BAY Dec 2018 Dec 2019 3.2% 2.6%

▼ -0.6%



Dec 2019

TOTAL NONFARM EMPLOYMENT (in thousands)

TAMPA BAY Dec 2018 Dec 2019

Dec 2018 Dec 2019

1,375.8 1,406.8

8,989.9 9,204.0

Dec 2018

▲ 2.3%

▲ 2.4%

EMPLOYMENT GROWTH

TAMPA BAY

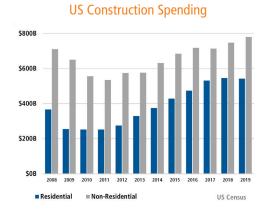
Annualized Employment Change*

2.0%

FLORIDA

Annualized Employment Change*

2.5%



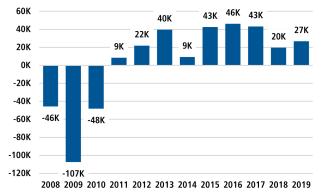
Consumer Price Index - Total CPI vs Shelter



Healthy YOY Employment Growth Seen In

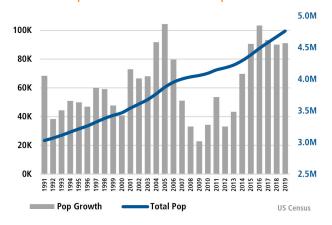
o o	Manufacturing	8.6%
Q	Education and Health Services	3.0%
iři	Personal Services	2.8%
	Leisure and Hospitality	2.7%

Employment Growth



Bureau of Labor Statistics average YOY monthly employment change.

Population Growth & Total Population



The Nation's Leading Land Brokerage & Advisory Firm

Sales • Capital • M&A • Advisory

24 offices across the nation

65+ specialized advisors

35+ staff professionals

\$24+ billion in sales since 1987

SCOTTSDALE, AZ

CASA GRANDE, AZ

PRESCOTT,

TUCSON, AZ

IRVINE, CA

BAY AREA, CA

COACHELLA VALLEY, CA

PASADENA CA

ROSEVILLE, CA

SAN DIEGO, CA

SANTA BARBARA, CA

VALENCIA CA

ORLANDO EL

TAMPA FI

BOISE, ID

CHARLOTTE, NO

ALBUOUEROUE, NM

LAS VEGAS, N

RENO, N

AUSTIN, TX

DALLAS-FORT WORTH, TX

HOUSTON, TX

SALT LAKE CITY, UT

BELLEVUE, WA

FUTURE OFFICES

DENVER, CC

ATLANTA, GA

PORTLAND, OR

CHARLESTON, SC

DC - NORTHERN VIRGINIA

Tampa Bay Market Advisor:

Nancy Surak | nsurak@landadvisors.com 2202 N. West Shore Blvd, Suite 200, Tampa, Florida 33607

Office: 813.448.1999 | Mobile: 813.299.2587

LandAdvisors.com

