

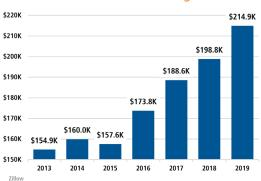




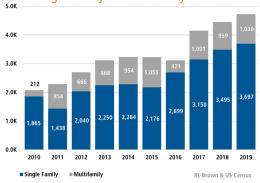
# **NEW HOUSING TRENDS<sup>1</sup>**



#### Median Price New & Existing Homes



## Single Family & Multi-Family Permits



## **NEW HOME PERMITS**



2018

#### NEW HOME CLOSINGS

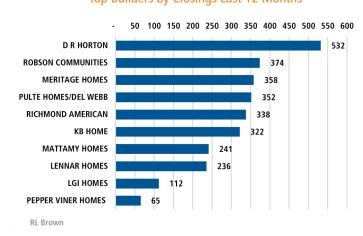




#### MEDIAN NEW HOME PRICE



# Top Builders by Closings Last 12 Months



# MLS RESALE STATISTICS<sup>2</sup>

# TOTAL SALES VOLUME



# MEDIAN SALE PRICE



## AVERAGE DAYS ON MARKET



## **NEW LISTINGS**







# **ECONOMIC TRENDS**<sup>3</sup>



## TOTAL NONFARM EMPLOYMENT (in thousands)

#### **TUCSON** Dec 2018 Dec 2019 506.8 493.7



Dec 2019 3,612.1 3,510.5

▲ 2.9%

## EMPLOYMENT GROWTH

# **TUCSON**

Annualized Employment Change\*

2.7%

# **ARIZONA**

Annualized Employment Change\*

2.9%



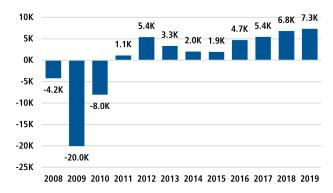
## Consumer Price Index - Total CPI vs Shelter



# Healthy YOY Employment Growth Seen In

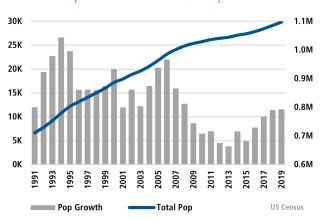
	Leisure and Hospitality	6.4%
<b>©</b> ©	Manufacturing	5.2%
ifi	Personal Services	4.5%
45.0	Trade, Transportation, and Utilities	2.7%

## **Employment Growth**



AZ Office of Economic Opp average YOY monthly employment change.

## **Population Growth & Total Population**



# The Nation's Leading Land Brokerage & Advisory Firm

Sales • Capital • M&A • Advisory

24 offices across the nation

65+ specialized advisors

35+ staff professionals

\$24+ billion in sales since 1987

SCOTTSDALE, AZ

CASA GRANDE, AZ

PRESCOTT,

TUCSON, AZ

IRVINE, CA

BAY AREA, CA

COACHELLA VALLEY, CA

PASADENIA CA

ROSEVILLE CA

SAN DIEGO, CA

SANTA BARBARA, CA

VALENCIA CA

TAMBA FI

BOISE, IF

CHARLOTTE NO

ALBUOUEROUE NIM

LAS VEGAS, N'

RENO, N

ALISTIN TX

DALLAS-FORT WORTH TX

HOUSTON TX

SALT LAKE CITY LIT

BELLEVUE, WA

**FUTURE OFFICES** 

DENVER, CC

ATLANTA, GA

PORTLAND, OF

CHARLESTON, SC

DC - NORTHERN VIRGINIA

Tucson Market Team:

Will White | wwhite@landadvisors.com
John Carroll | jcarroll@landadvisors.com

3561 East Sunrise Drive, Suite 207, Tucson, Arizona 85718

Phone: 520.514.7454

