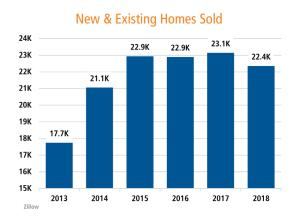
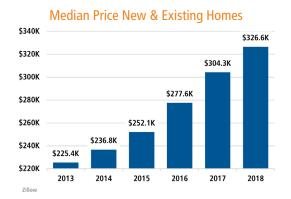






## **NEW HOUSING TRENDS<sup>1</sup>**











# Annual Starts vs Closings - Single Family Detached



# MLS RESALE STATISTICS - SALT LAKE COUNTY<sup>2</sup>





# **ECONOMIC TRENDS<sup>3</sup>**



# Dec 2018 Dec 2019

2.8% 2.0% • -0.8%

# UTAH Dec 2018 Dec 2019 2.9% 2.1% V -0.8%

TOTAL NONFARM EMPLOYMENT (in thousands)

# SALT LAKE CITY

745.5 765.2

▲ 2.6%

UTAH

Dec 2018 Dec 2019

1,549.1 1,599.5

**▲** 3.3%

#### EMPLOYMENT GROWTH

# **SALT LAKE CITY**

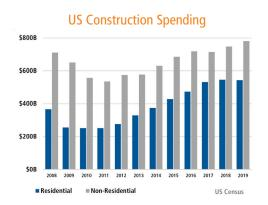
Annualized Employment Change\*

2.0%

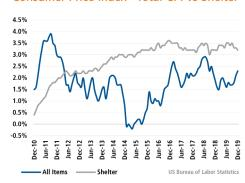
## UTAH

Annualized Employment Change\*

3.1%



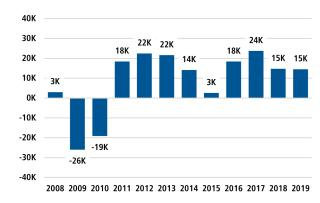
#### Consumer Price Index - Total CPI vs Shelter



# Healthy YOY Employment Growth Seen In

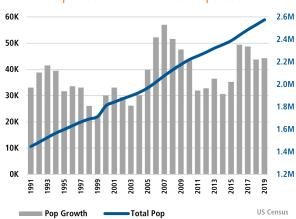
71	Mining, Logging, and Construction	9.3%
8	Information	6.1%
<b>9</b>	Education and Health Services	3.7%
© ©	Manufacturing	3.6%

### **Employment Growth**



Bureau of Labor Statistics average YOY monthly employment change.

# Population Growth & Total Population



# The Nation's Leading Land Brokerage & Advisory Firm

Sales • Capital • M&A • Advisory

24 offices across the nation

65+ specialized advisors

35+ staff professionals

\$24+ billion in sales since 1987

SCOTTSDALE, AZ

CASA GRANDE, AZ

PRESCOTT,

TUCSON, AZ

IRVINE, CA

BAY AREA, CA

COACHELLA VALLEY, CA

PASADENA, CA

ROSEVILLE, CA

SAN DIEGO, CA

SANTA BARBARA, CA

VALENCIA CA

001 44100 5

ROISE IF

CHARLOTTE NO

ALBUQUEROUE NA

LAS VEGAS NI

RENO N

KENO, K

AUSTIN, T

DALLAS-FORT WORTH, TX

HOUSTON, TX

SALT LAKE CITY, U

BELLEVUE, WA

**FUTURE OFFICES** 

DENVER, CC

ATLANTA, GA

PORTLAND, OF

CHARLESTON, SC

DC - NORTHERN VIRGINIA

Salt Lake City Market Advisor:

Zachary Hartman | zhartman@landadvisors.com 2265 E Murray Holladay Rd, Suite 206, Holladay, Utah 84117

Office: 801.704.1626 | Cell: 801.573.9181

LandAdvisors com

